

#### June 9, 2023

#### NOTICE OF MEETING

The Regular Meeting of the Board of Regents of the Del Mar College District will convene at 1:00 p.m., Tuesday, June 13, 2023, at the Center for Economic Development, 3209 S. Staples, Room 106, Corpus Christi, Texas.

AGENDA
CALL TO ORDER
QUORUM CALL
MOMENT OF SILENCE
PLEDGE OF ALLEGIANCE

DMC VISION STATEMENT: Del Mar College will be the premier choice for life-changing educational opportunities, provided by responsive, innovative faculty and staff who empower students to improve local and global communities.

Del Mar College is streaming live audio and video from the official Board of Regents meetings on the College's website in real-time, with the exception of portions of the meeting considered as "closed session" by statute.

#### GENERAL PUBLIC COMMENTS (Non-Agenda Items) - 3-minute time limit

- Specific public comments will be allowed on agenda items prior to action by the Board.
- General Public Comments may be moved on the agenda at the discretion of the Board Chair and as an accommodation to those in attendance.
- Pursuant to the Texas Open Meetings Act, the College is limited in responding to public comments or inquiries as follows:
  - 1. Provide a statement of specific factual information in response to an inquiry.
  - Recite existing policy in response to an inquiry.
  - 3. Propose placing the subject of the inquiry on the agenda for a subsequent meeting.

(Tex. Govt. Code Section § 551.042)

#### 

- Introduction of Jeff Olsen, VP of Communications and Marketing (Goal 4: Learning Environments)
- TACC Monthly Meeting, May 25, 2023 (Goal 5: Workforce Development, Community Partnerships, and Advocacy)
- THECB Meeting, June 6, 2023 (Goal 5: Workforce Development, Community Partnerships, and Advocacy)

#### STAFF REPORTS:

#### PENDING BUSINESS:

Status Report on Requested Information

(Goal 5: Workforce Development, Community Partnerships, and Advocacy)

#### CONSENT AGENDA

#### Notice to the Public

The following items are of a routine or administrative nature. The Board of Regents has been furnished with background and support material on each item, and/or it has been discussed at a previous meeting. All items will be acted upon by one vote without being discussed separately unless requested by a Board member or a citizen, in which event the item(s) will immediately be withdrawn for individual consideration in their normal sequence after the items not requiring separate discussion have been acted upon. The remaining items will be adopted by one vote.

#### **CONSENT MOTIONS:**

(At this point the Board will vote on all motions not removed for individual consideration.)

#### ITEMS FOR DISCUSSION AND POSSIBLE ACTION:

1. Approval of Minutes:

Board Retreat, April 27 and 28, 2023

(Goal 5: Workforce Development, Community Partnerships, and Advocacy)

- 2. Acceptance of Investments for May 2023 (Goal 6: Financial Effectiveness and Affordability)
- 3. Acceptance of Financials for April 2023

(Goal 6: Financial Effectiveness and Affordability)

Public comments for consent agenda items

#### REGULAR AGENDA

Public comments for this agenda item

- 5. CLOSED SESSION pursuant to:
  - a. <u>TEX. GOV'T CODE § 551.089</u>: (Deliberations Regarding Security Assessments or Deployments), regarding security assessments or deployments relating to information resources technology or network security information; or the deployment or specific occasions for implementation of security personnel, critical infrastructure, or security devices, with possible discussion and action in open session;
  - b. <u>TEX. GOV'T CODE § 551.072</u>: (Real Property Deliberation), regarding the potential purchase, exchange, lease, or value of real property with possible discussion and action in open session;
  - c. <u>TEX. GOV'T CODE § 551.074(a)(1)</u>: (Personnel Matters), regarding the appointment, employment, evaluation, reassignment, duties, discipline, or dismissal of a public officer or employee; including, 1.) Annual Evaluation of College President, 2.) Board Self-Evaluation, 3.) HR update, with possible discussion and action in open session; and,
  - d. <u>TEX. GOV'T CODE § 551.071</u>: (Consultation with legal counsel), regarding pending or contemplated litigation, or a settlement offer, with possible discussion and action in open session; and the seeking of legal advice from counsel on pending legal or contemplated matters or claims, with possible discussion and action in open session.

CALENDAR: Discussion and possible action related to calendaring dates.

#### ADJOURNMENT

PUBLIC NOTICE is given that the Board may elect to go into executive session at any time during the meeting in order to discuss matters listed on the agenda, when authorized by the revision of the Open Meetings Act, Chapter 551, of the Texas Government Code.

# **Staff Reports**



Mary McQueen, VP of Advancement and Government Relations

# Legislative Report DMC Board of Regents

Mary McQueen

Vice President of Advancement and Government Relations

June 13, 2023



### 88th Legislative Session - Regular



First Day of Session: January 10

Sine Die: May 29, 6 pm

Deadline to sign/veto bills: June 18

Bills filed: 8,046

Bills passed: 1,246

Bills Vetoed\*: 2

\* as of 6/8/2023

(Note: report does not include resolutions)

### 88th Legislative Session – 1st Called Session



First Day of Session: May 29, 9 pm

Focus: Property Tax Relief, Border Security


Bills filed: 50

Current bills passed\*: 0

Bills Vetoed\*: 0

\* as of 6/8/2023

(Note: report does not include resolutions)



### **General Appropriation Bills**

### HB 1 (SB 1) – State Budget

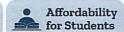
- HB 1 Enrolled 5/27
- Signed in House (5/28) and Senate (5/29)
- Sent to Governor 6/7
- Contingency Rider for HB 8 = \$682,791,408
  - Up from \$650,000,000 request
- Increased TEOG funding by 125%




The Texas Commission on Community College Finance was established during the 87th Legislature by SB 1230 to re-evaluate how Texas community colleges are funded via state appropriations. The 12 appointed commissioners held seven public hearings, with the final hearing on Tuesday, October 18, 2022, where they unanimously approved a set of final recommendations which were sent to State Leadership in early November 17, 2022.

The final recommendations are centered around three key areas:







This one-pager provides a high-level overview of the transformative changes proposed by the Commission.



Recommendation 1.1: Develop a modern community college finance model that distributes the majority of state funding based on measurable outcomes aligned with regional and state workforce needs and state goals for Building a Talent Strong Texas.

Measurable outcomes include:

Credentials of value, including degrees, certificates, and other credentials from credit and non-credit programs.

Credentials of value awarded in high-demand Students who transfer to four-year Students who complete a sequence of dual credit courses that apply towards academic and workforce program requirements.

The outcomes-based formula include **robust incentives for completions and transfers of students who are economically or educationally disadvantaged and adult learners** to promote improved outcomes for populations that historically have completed postsecondary credentials at significantly lower rates.

Recommendation 1.2: Ensure community colleges across Texas can access foundational levels of funding for instruction and operations through a state-funded guaranteed yield for colleges with low taxable valuations.

Recommendation 1.3: Authorize the Commissioner to create a process to address unintended negative consequences from implementation of the new funding model.

### **State Funding for Outcomes**

1.1 Develop modern community college finance model that distributes the majority of state funding based on measurable outcomes aligned with regional and state workforce needs and state goals for Building a Talent Strong Texas.

- Credentials of Value degrees, certificates, other credentials from credit and non-credit program
- Credentials in High-demand fields
- Students who transfer to a four-year institution
- Completion of dual credit courses that apply toward academic and workforce program requirements

Incentives for completions and transfer of student who are economically or educationally disadvantaged and adult learners.

Download and print the full report by scanning the QR code here!







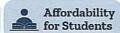
#### Texas Commission on Community College Finance

Final Recommendations

The Texas Commission on Community College Finance was established during the 87th Legislature by SB 1230 to re-evaluate how Texas community colleges are funded via state appropriations. The 12 appointed commissioners held seven public hearings, with the final hearing on Tuesday, October 18, 2022, where they unanimously approved a set of final recommendations which were sent to State Leadership in early November and made public on November 17, 2022.

The final recommendations are centered around three key areas:







This one-pager provides a high-level overview of the transformative changes proposed by the Commission.



**Recommendation 1.1:** Develop a modern community college finance model that distributes the majority of state funding based on measurable outcomes aligned with regional and state workforce needs and state goals for Building a Talent Strong Texas.

Measurable outcomes include:

Credentials of value, including degrees, certificates, and other credentials from credit and non-credit programs.

Credentials of value awarded in high-demand fields. Students who transfer to four-year universities Students who complete a sequence of dual credit courses that apply towards academic and workforce program

The outcomes-based formula include **robust incentives for completions and transfers of students who are economically or educationally disadvantaged and adult learners** to promote improved outcomes for populations that historically have completed postsecondary credentials at significantly lower rates

Recommendation 1.2: Ensure community colleges across Texas can access foundational levels of funding for Instruction and operations through a state-funded guaranteed yield for colleges with low taxable valuations.

Recommendation 1.3: Authorize the Commissioner to create a process to address unintended negative consequences from implementation of the new funding model.

### **State Funding for Outcomes**

- 1.2 Ensure community colleges can access foundational levels of funding for instruction and operations through a state-funded guaranteed yield for colleges with low taxable valuations.
- 1.3 Authorize the THECB Commissioner to create a process to address unintended negative consequences from implementation of the new funding model.

Download and print the full report by scanning the QR code here!







Recommendation 2.1: Increase funding for Texas Educational Opportunity Grants (TEOG) and link state performance measures for eligible students served through TEOG at two-year institutions and TEXAS Grants at universities to establish a state goal of supporting at least 70 percent of qualified low-income college students in pursuing postsecondary credentials of value at public two- and four-year institutions.

Recommendation 2.2: Provide financial aid through colleges to cover tuition and required fees in dual credit courses for economically disadvantaged students. This new targeted financial aid for dual credit should also incorporate a maximum tuition rate for dual credit courses set annually by Texas Higher Education Coordinating Board (THECB) to help ensure equitable access for high school students across the state to dual credit courses.

Recommendation 2.3: Expand partnerships among colleges and private employers for paid work-based learning opportunities, including work-study, apprenticeships, and internships related to students' programs of study, utilizing the work-based learning strategic framework developed by the Governor's Tri-Agency Workforce Initiative.

Recommendation 3.1: Provide one-time seed grants for programs in high-demand fields to support community colleges in rapidly standing up or expanding programs to meet regional and state workforce needs.

Recommendation 3.2: Support and facilitate shared services and stronger interinstitutional partnerships. THECB should facilitate shared services to enable individual colleges to improve operational efficiency and expand the range of academic and workforce programs they offer. These shared services might include support for inter-institutional partnerships, master service agreements, and state technology infrastructure, along with related feasibility studies.

Recommendation 3.3: Update state policies, and build upon the recent work by individual colleges, to help community colleges across the state provide high-quality non-credit credential programs that are convertible and stackable with credit bearing programs. A state crosswalk of non-credit to credit courses and programs will improve transferability of workforce education courses across institutions and throughout students' pathways, from high school dual credit programs through pathways for adult learners to support ongoing reskilling, upskilling, and career advancement.



#### What's next?

This transformational change is not achievable without commitment and critical investments from State Leadership and the Texas Legislature this upcoming session. Commissioner Harrison Keller has publicly stated these recommended changes would require an investment of roughly \$600 to \$650 million in additional funding for community colleges in the next biennium.

### **Affordability for Students**

- 2.1 Increase funding for Texas Educational Opportunity Grants (TEOG). Establish state goal of supporting at least 70 percent of qualified low-income college students.
- 2.2 Provide financial aid through colleges to cover tuition and required fees in dual credit courses for economically disadvantaged students. Should also include targeted maximum tuition rate for dual credit courses to ensure equitable access for high school students across state.
- 2.3 Expand partnership among colleges and private employers for paid work-based learning opportunities, including work-study, apprenticeships, and internships.





Recommendation 2.1: Increase funding for Texas Educational Opportunity Grants (TEOG) and link state performance measures for eligible students served through TEOG at two-year institutions and TEXAS Grants at universities to establish a state goal of supporting at least 70 percent of qualified low-income college students in pursuing postsecondary credentials of value at public two- and four-year institutions.

Recommendation 2.2: Provide financial aid through colleges to cover fuition and required fees in dual credit courses for economically disadvantaged students. This new targeted financial aid for dual credit should also incorporate a maximum tuition rate for dual credit courses set annually by Texas Higher Education Coordinating Board (THECB) to help ensure equitable access for high school students across the state to dual credit courses.

Recommendation 2.3: Expand partnerships among colleges and private employers for pald work-based learning opportunities, including work-study, apprenticeships, and internships related to students' programs of study, utilizing the work-based learning strategic framework developed by the Governor's Tri-Agency Workforce Initiative.

Recommendation 3.1: Provide one-time seed grants for programs in high-demand fields to support community colleges in rapidly standing up or expanding programs to meet regional and state workforce needs.

Recommendation 3.2: Support and facilitate shared services and stronger interinstitutional partnerships. THECB should facilitate shared services to enable individual colleges to improve operational efficiency and expand the range of academic and workforce programs they offer. These shared services might include support for inter-institutional partnerships, master service agreements, and state technology infrastructure, along with related feasibility studies.

Recommendation 3.3: Update state policies, and build upon the recent work by individual colleges, to help community colleges across the state provide high-quality non-credit credential programs that are convertible and stackable with credit-bearing programs. A state crosswalk of non-credit to credit courses and programs will improve transferability of workforce education courses across institutions and throughout students' pathways, from high school dual credit programs through pathways for adult learners to support ongoing reskilling, upskilling, and career advancement.




#### What's next?

This transformational change is not achievable without commitment and critical investments from State Leadership and the Texas Legislature this upcoming session. Commissioner Harrison Keller has publicly stated these recommended changes would require an investment of roughly \$600 to \$650 million in additional funding for community colleges in the next biennium.

### **Investment in College Capacity**


- 3.1 Provide one-time seed grants for program in highdemand fields to support community colleges in rapidly standing up or expanding program to meet regional and state workforce needs.
- 3.2 Support and facilitate shared services and stronger inter-institutional partnerships.
- 3.3 Update state policies and build upon the recent work by individual colleges to help community colleges across the state provide high-quality non-credit credential programs that are convertible and stackable with credit bearing programs.






### **HB 8 -- TXCCCF Empowering Legislation**

- Sent to Governor 5/26, ceremonial signing 6/9
- Performance Tier Funding
  - · # credentials awarded, emphasis on high-demand fields
  - # students earning at least 15 SCH and transferring to 4yr
  - # high schools students earning 15 credits through academic and workforce dual-credit programs
- Base Tier Funding
  - Ensures core operational needs met for institutions
- Student weighted metrics for economically disadvantaged, not college ready and adult learners



### **HB 8 -- TXCCCF Empowering Legislation**

- Creates Texas Education Agency website page with comparison data including workforce data, highest paying BA and Associate programs, education requirements for top 25 highest demand jobs in Texas
- Establishes Financial Aid for Swift Transfer (FAST) allowing eligible students to enroll in dual credit for free through higher ed institutions
- Allows Pell Grant match for TEOG program
- General Appropriations Bill increased TEOG funding by 125%



### **HB 8 -- TXCCCF Empowering Legislation**

- Establishes "Texas Direct" associate degree program that must be offered by public junior colleges, public state college and public technical institutions
- Establishes the Opportunity High School Diploma program where adult students enrolled in public junior college's workforce education program can earn a high school diploma at that college
- Next steps: Mid July release of emergency rules on allocations for FY 24 and formula funding runs



following legislative priorities.

#### Community College Finance Reform

Support legislation developed from the final recommendations of the Texas Commission on Community College Finance.

The new proposed model ties funding directly to measurable outcomes such as transfer rates, credentials of value, credentials in high-demand fields, and dual credit. Most notably, it moves away from a funding model that is static to one that is dynamic and provides colleges with predictable funding based on their own success. The recommendations also include additional funds for colleges to support low-income or academically unprepared students, and adult learners.

#### Texas Education Opportunity Grants (TEOG)

Texas Education Opportunity Grants are the state's primary method for providing financial aid to community college students. However, colleges are required to provide matching funds to draw down this aid.

TACC seeks to provide the same flexibility allowed for four-year universities to match the financial aid program for their students. Specifically, by allowing Pell Grants to count for that match with TEOG the way they do with TEXAS Grants.

#### Cybersecurity & IT Modernization

During the 87th Texas Legislature, HB 4018 was passed establishing a Joint Operations Committee (JOC) of the legislature to oversee state funding for IT modernization projects across state agencies and institutions of higher education. Community colleges submitted reports on their modernization strategies and timelines in the fall of 2022.

TACC will advocate to utilize one-time funding to the extent it's made available, to meet those needs for community colleges should funding be provided to other state agencies or institutions of higher education.

#### **Clinical Nursing Sites**

There is statewide demand for growing our nursing workforce. The Board of Nursing and has noted the lack of clinical nursing hours as a key constraint on the state's nursing pipeline.

TACC will seek to address the nursing shortage and ensure that availability for clinical nursing sites is prioritized for students from Texas community colleges through statutory authority via the Texas Higher Education Coordinating Board (THECB).

#### Texas Transfer Framework

For the past three years the Texas Higher Education Coordinating Board (THECB) has developed and implemented the new Texas Transfer Framework, to improve transferability and portability of credit hours between two-year and fouryear institutions, and revise the current Fields of Study curricula. However, the THECB lacks statutory authority to enforce articulated Fields of Study disciplines.

TACC will advocate for additional statutory authority for the THECB to better implement Texas Transfer Framework.





### **Priority Focus 88th Legislative Session**

- Community College Finance Reform: Support legislation developed from the final recommendations of the Texas Commission on Community College Finance. (HB 8 passed, signed by Governor 6/9)
- Texas Education Opportunity Grants (TEOG): Provide the same flexibility allowed to four-year universities to match the financial aid program for students. Specifically, by allowing Pell Grants to count toward required match. (Part of HB 8)
- Cybersecurity & IT Modernization: Utilize one-time funding to meet the needs of community colleges. (CC IT Credentials - HB 584 passed, sent to Governor)





The Texas Association of Community Colleges (TACC) and the Community College Association of Texas Trustees (CCATT) support the following legislative priorities.



#### Community College Finance Reform

Support legislation developed from the final recommendations of the Texas Commission on Community College Finance.

The new proposed model ties funding directly to measurable outcomes such as transfer rates, credentials of value, credentials in high-demand fields, and dual credit. Most notably, it moves away from a funding model that is static to one that is dynamic and provides colleges with predictable funding based on their own success. The recommendations also include additional funds for colleges to support low-income or acdemically unprepared students, and adult learners.

#### Texas Education Opportunity Grants (TEOG)

Texas Education Opportunity Grants are the state's primary method for providing financial aid to community college students. However, colleges are required to provide matching funds to draw down this aid.

TACC seeks to provide the same flexibility allowed for four-year universities to match the financial aid program for their students. Specifically, by allowing Pell Grants to count for that match with TEOG the way they do with TEXAS Grants.

#### Cybersecurity & IT Modernization

During the 87th Texas Legislature, HB 4018 was passed establishing a Joint Operations Committee (JOC) of the legislature to oversee state funding for IT modernization projects across state agencies and institutions of higher education. Community colleges submitted reports on their modernization strategies and timelines in the fall of 2022.

TACC will advocate to utilize one-time funding to the extent it's made available, to meet those needs for community colleges should funding be provided to other state agencies or institutions of higher education.

#### **Clinical Nursing Sites**

There is statewide demand for growing our nursing workforce. The Board of Nursing and has noted the lack of clinical nursing hours as a key constraint on the state's nursing pipeline.

TACC will seek to address the nursing shortage and ensure that availability for clinical nursing sites is prioritized for students from Texas community colleges through statutory authority via the Texas Higher Education Coordinating Board (THECB).

#### Texas Transfer Framework

For the past three years the Texas Higher Education Coordinating Board (THECB) has developed and implemented the new Texas Transfer Framework, to improve transferability and portability of credit hours between two-year and fouryear institutions, and revise the current Fields of Study curricula. However, the THECB lacks statutory authority to enforce articulated Fields of Study disciplines.

TACC will advocate for additional statutory authority for the THECB to better implement Texas Transfer Framework






### **Priority Focus 88th Legislative Session**

- Clinical Nursing Sites: Address nursing shortage and ensure that the availability for clinical nursing sites is prioritized for student from Texas community colleges. (HB 4684/SB 458, did not pass)
- Texas Transfer Framework: Additional statutory authority for the THECB to better implement and enforce transferability and portability of credit hours between two-year and four-year institutions. (SB 1887 passed, signed by Governor)





### **Other Priority Bills**

SB 2294 – Texas First Early HS

Signed by Governor 5/27, effective 9/1/23

SB 2029 - Texas Innovation Adult Career Education Grant

• Did not pass, added to HB 8 (page 50)

SB 2139 - Opportunity High School Diploma pilot program

Sent to Governor 5/22, added to HB 8

HB 2920 – TEA info on postsecondary ed. & career opportunities

Sent to Governor 5/28, added to HB 8

HB 1755 - Lone Star Workforce of the Future Fund

Signed by Governor 5/27, effective 9/1/23



### SB 17 – Diversity, Equity and Inclusion Bill

Sent to Governor 5/29

Prohibits the following except as required by federal law

- DEI offices or performance of DEI duties by employees/3<sup>rd</sup> parties
- Compelling, requiring, inducing or soliciting DEI statement or giving preferential consideration based on DEI statement
- Preference based on race, sex, color, ethnicity or national origin to an applicant, employee or participant in any function of institution
- Requiring DEI training

Requires adoption of policies/procedures addressing violations

Requires reports certifying compliance prior to spending appropriated funds


Allows student/employee to bring action against required DEI training



### SB 17 – Diversity, Equity and Inclusion Bill

DEI prohibitions may not be construed as applying to following

- Applying for grants or complying with terms of accreditation by submitting statement on institution's work supporting first generation, low income or underserved student populations
- Academic course instruction
- Scholarly research or creative work
- · Activities of recognized student organization
- Guest speaker or performers on short-term engagements
- Programs/activities to enhance academic achievement designed/implemented without regard to race, sex, color, ethnicity
- Data collection
- Student recruitment or admission



### SB 18 -- Tenure

Sent to Governor 5/29, effective Sept 1, 2023

As filed: restricted granting tenure to new faculty

As passed: allows tenure, outlines post-tenure evaluation

Only governing board can grant tenure (if recommended by CEO)

Allows for dismissal if actual financial exigency or phasing out of program requires elimination of position

Allows for dismissal for good cause as defined in institutional policies

Tenure policies/procedures must:

- Allow for dismissal of tenured faculty with due process
- · Address process for granting tenure
- Define processes, criteria and procedures for comprehensive performance evaluation



### Other Relevant Bills Passed

SB 271 - Cybersecurity Reporting

Signed by Governor 5/19, effective 9/1/23

SB 838 - Campus Safety, panic buttons in public schools

Signed by Governor 5/5, effective immediately

SB 1852 – Active shooter training for peace officers

Signed by Governor 5/19, effective 5/19

SB 200 - Undergraduate student fresh start admission

Sent to Governor 5/29

SB 1647 – Adult dropout recovery education programs

Sent to Governor 5/29



### Other Relevant Bills Passed

SB 412 – Protections for pregnant and parenting students

Signed by Governor 5/19, effective 5/29

SB 459 - Early registration for parenting students

Sent to Governor 5/29

HB 1361 - Designated liaison officer to assist parent students


Sent to Governor 5/30

SB 2315 – Task force for consolidation of workforce programs (TWC) and social service programs (HHSC)

Sent to Governor 5/29

SB 526 - THECO approval on programs for incarcerated students

Sent to Governor 5/23



### Other Relevant Bills Passed

SB 267 – Law Enforcement Agency accreditation and grants

Sent to Governor 5/22

SB 294 – Epinephrine auto-injectors/respiratory distress treatment

Signed by Governor 5/24

SB 336 - Compliance programs, added those acting on behalf


Sent to Governor 5/29

SB 629 – Opioid management & abatement account–public schools

Sent to Governor 5/29

SB 1445 - Continuation of Tx. Com. on Law Enforcement

Sent to Governor 5/29



### **Texas State Technical College Bills**

HB 2132 - Expansion in Ellis County -- did not pass

HB 875 - Expansion in Williamson County -- did not pass


HB 3211 - Expansion in Denton County -- did not pass

HB 3287 - Expansion into multiple counties -- sent to Governor

HB 4997 - Expansion in Guadalupe County -- sent to Governor

HB 3048 – Ability to offer programs within Community College

service areas without notice or THECB approval -- did not pass



### **Monitored Bills – Did Not Pass**

SB 1814 - Minimum debt rate for ad valorum taxes

HB 1338 – Skills Development Fund agreements

SB 1119 - Report on buildings owned by state

HB 3296 – Data reporting for community colleges

SB 976, 977, 978 – Tax rates

SB 2335 & SB 1987 - Accreditation bills

SB 2059 (HB 3930) - Nursing Grants

SB 458 (HB 4684) & HB 5264 - Clinical Nursing Sites/evaluation

SB 16 - Compelling Student Beliefs (portions in SB 17)

HB 4827 – no firearms on campus


SB 561 - CO bond restrictions

### Questions?



### Preliminary Budget for FY 2024

Raul Garcia, VP and CFO
Tammy McDonald, VP of Administration & HR
John Johnson, Comptroller
Dr. Cathy West, Director of Accounting





### Preliminary Budget For Fiscal Year 2024

June 13, 2023
Raul Garcia
Tammy McDonald
John Johnson
Dr. Cathy West



### **Agenda**

Operating Revenue Budget

State Appropriation New Funding Structure

Strategic Plan – Resource Allocation

Operating Expense Budget

Questions ????



### **Budget Plan Calendar** FY 2024

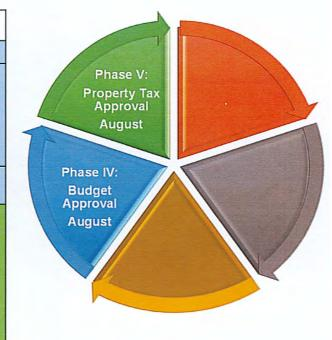
Month	Date	Activity
Jun.	13 30	<ul> <li>Regular Board Meeting</li> <li>Budget update</li> <li>Preliminary Budgets sent to Departments</li> </ul>
Jul.	25 TBD 31	<ul> <li>Regular Board Meeting</li> <li>Budget workshop</li> <li>Certified appraisals (Appraisal District)</li> <li>Preliminary Budgets sent to Departments</li> </ul>





### Budget Plan Calendar FY 2024

Month	Date	Activity			
August	5	Publish Tax Rate Notice on DMC website			
	8	Regular Board Meeting-Budget Update     Board to adopt action items:			
	13	Publish notice for budget and tax rate public hearings     Newspaper publication of the budget and tax rate public hearings			
	22	Board Public Hearing     Public comments on proposed property tax rate     Public comments on proposed Budget     Board to adopt action items:     M & O Budget     Debt Service Proposed Budget     M & O Proposed Tax Rate     Debt Service Proposed Tax Rate     Proposed Tax Exemptions			





# Revenue Challenges & Assumptions Budget FY 2024

#### · Tuition & Fees:

- \$2 in-district tuition rate increase
- Tuition adjusted to reflect amount received in prior year

#### · Property Tax:

- · Overall tax rate unchanged
- · Assumes a 4.3% net valuation growth
- · \$300M in new construction

#### · State Appropriations:

 To be determined during 88<sup>th</sup> Legislative Session



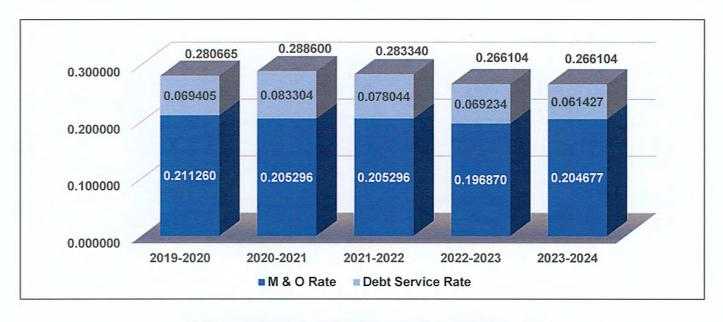


## Preliminary Revenue Budget FY 2024

Description	Budget FY 2023	Increase/ (Decrease)	Budget FY 2024
State Appropriations Insurance Contribution Retirement Contribution	\$ 17,359,105 4,281,371 1,871,176	2,000,000 - 95,535	\$ 19,359,105 4,281,371 1,966,711
Total State Funding Tuition & Fees	<b>23,511,652</b> 24,375,829	<b>2,095,535</b> (2,000,000)	<b>25,607,187</b> 22,375,829
Property Taxes Miscellaneous	65,556,443 1,262,144	4,000,000	69,556,443 1,262,144
Total Preliminary Revenues	\$ 114,706,068	\$ 4,095,535	\$ 118,801,603



#### **Property Tax Rate History**



	FY	2020	FY	2021	FY.	2022	FY	2023	FY	2024
Annual Homeowner Property Tax	\$	511	\$	526	\$	516	\$	534	\$	611



## Strategic Plan: Aspire. Engage. Achieve.



#### Goals

Goal One: Completion Goal Two:
Recruitment &
Persistence

Goal Three:
Academic
Preparedness &
Student Learning

Goal Four: Learning Environments

Goal Five:
Workforce
Development,
Community
Partnerships &
Advocacy

Goal Six:
Financial
Effectiveness &
Affordability



#### Strategic Plan Initiatives

Expand
Programming &
Student Support
Services

Goal 1 - Obj 1: Completion

Goal 2 - Obj 1: Educational Opportunities

Goal 3 - Obj 6: Technology & Equipment

Goal 4 - Obj 4: Facilities

Goal 5 - Obj 1: Educational Offerings

Obj 2: Employment

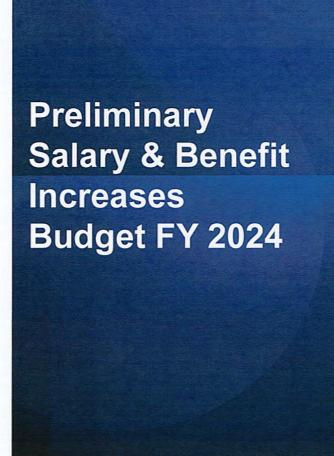
Recruit & Retain Exceptional Faculty & Staff

Goal 4 - Obj 1: Personnel Recruitment & Retention

Obj 4: Facilities

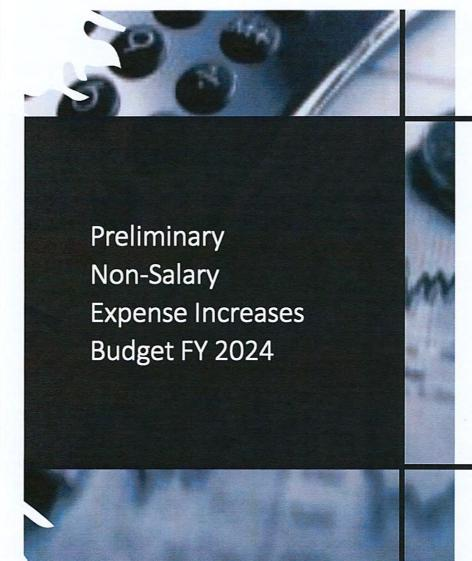
Goal 5 - Obj 1: Educational Offerings





Employee Type	Description	Scenario <u>#1</u>	Scenario <u>#2</u>	Scenario <u>#3</u>	Scenario <u>#4</u>
Faculty -	Scenario # 1: 1 Yr. Experience Pay @\$829 &				
Full-Time	1% to Schedules for Rank, Education & Base;				
	includes budget costs for promotions & summer pay	\$ 705,257			
	Scenario # 2: 1 Yr. Experience Pay @\$829 &				
	2% to Schedules for Rank, Education & Base;				
	includes budget costs for promotions & summer pay		\$ 957,808		
	Scenario # 3: 1 Yr. Experience Pay @\$829 &				
	3% to Schedules for Rank, Education & Base;				
	includes budget costs for promotions & summer pay			\$ 1,217,148	
	Scenario # 4: 1 Yr. Experience Pay @\$829 &				
	1% to Schedules for Rank, Education & Base;				
	includes budget costs for promotions & summer pay				\$ 705,257
Adjunct/Overload	Scenarios #1,2,3&4: 5% to Schedule	263,237	263,237	263,237	263,237
	Benefits	202,265	260,352	320,000	202,265
Total Faculty		1,170,759	1,481,397	1,800,385	1,170,759
Exempt	Scenario #1: 1%, S2: 2%, S3: 3%, S4: 1%	161,661	323,322	484,983	161,661
	Benefits	37,182	74,364	111,546	37,182
Total Exempt		198,843	397,686	596,529	198,843
Non-Exempt:					
Full-Time	Scenario #1: 1%, S2: 2%, S3: 3%, S4: 3%	85.520	171.038	256.558	256,558
Part-Time	Scenarios #1,2,3&4: 3% - (Excludes Workstudy, Stude	nt			
	Assistants, Instructional & Grants)	61,000	61,000	61,000	61,000
	Benefits	28,669	48,339	68,008	68,008
Total Non-Exempt		175,189	280,377	385,566	385,566
Total Salary & B	enefit Increase	\$ 1,544,791	\$ 2,159,460	\$ 2,782,480	\$ 1.755,168





#### Other Maintenance & Operation Expenses - \$1.9M

- New Program Development & Program Growth
- Student Support Services
- · Computer Hardware & Software
- · Property Insurance
- Security & Safety
- Maintenance & Repairs
- · Ground Maintenance



### Preliminary Expense Budget FY 2024

Description		Budget FY 2023	Increase/ (Decrease)	Preliminary Budget <u>FY 2024</u>
Faculty Salaries	\$	33,467,687	<u>-</u>	\$ 33,467,687
Exempt Salaries		14,351,017	-	14,351,017
Exempt Salaries - Instructional		3,027,655		3,027,655
Non-Exempt Salaries		11,611,590	339,302	11,950,892
Non-Exempt Salaries - Instructional		2,312,891	-	2,312,891
Salary Increases - Scenario #4		-	1,447,713	1,447,713
Benefits		20,629,511	341,455	20,970,966
Total Salaries & Benefits		85,400,351	2,128,470	87,528,821
Non-Salary Expenses		27,585,126	1,905,632	29,490,758
Contingency	-	1,720,591	61,433	1,782,024
Total Non-Salary Expenses	-	29,305,717	1,967,065	31,272,782
Total Preliminary Expenses	\$	114,706,068	\$ 4,095,535	\$ 118,801,603



Preliminary
Budget
M & O Expense
Detail
FY 2024

		Budget	Increase/		Preliminary Budget	%	
Description		FY 2023	(Decrease)		FY 2024	Change	
Salaries & Benefits							
Faculty Salaries	\$	33,467,687	-	\$	33,467,687	0%	
Exempt Salaries		14,351,017	water to the		14,351,017	0%	
Exempt Salaries - Instructional		3,027,655			3,027,655	0%	
Non-Exempt Salaries		11,611,590	339,302		11,950,892	3%	
Non-Exempt Salaries - Instructional		2,312,891			2,312,891	0%	
Salary Increases - Scenario #4			1,447,713		1,447,713		
Benefits		20,629,511	341,455		20,970,966	2%	
Total Salaries & Benefits	_882	85,400,351	2,128,470		87,528,821	2%	
Non-Salary Expenses:							
Contract Instruction		151,600			151,600	0%	
Supplies, Postage, Dupl, Copier Rental		3,443,888	106,141		3,550,029	3%	
Maintenance & Repairs		1,595,040	200,000		1,795,040	13%	
Equipment		1,074,025	-		1,074,025	0%	
Student Recruiting & Marketing		1,060,908	-		1,060,908	0%	
Audit & Legal, Tax Appraisal, Coll Fees		1,626,295	-		1,626,295	0%	
Consultants & Contract Labor		3,276,496			3,276,496	0%	
Accreditation		75,047			75.047	0%	
Special Pop Interpretor		114,397			114.397	0%	
Comp Software, Hardware, License & Serv		2,694,283	547,867		3,242,150	20%	
Travel & Professional Development		536.923			536,923	0%	



Preliminary Budget M & O Expense Detail FY 2024

Description	Budget <u>FY 2023</u>	Increase/ (Decrease)	Preliminary Budget <u>FY 2024</u>	% Change
Non-Salary Expenses - Continued				
Election	190,000	(190,000)		
Security	1,515,000		1,515,000	0%
Recruitment	32,000		32,000	0%
Food Beverage	89,301		89,301	0%
Library	269,476		269,476	0%
Bad Debt	151,707		151,707	0%
Membership & Dues	250,970		250,970	0%
Utilities & Telephone	2,825,447	81,153	2,906,600	3%
Insurance	3,724,250	1,160,471	4,884,721	31%
Bank & Collection Fees	192,800		192,800	0%
Campus Police	302,858		302,858	0%
Tuition Bond Transfers Out	1,955,500	and the second	1,955,500	0%
Miscellaneous	436,915	and the second	436,915	0%
Total Non-Salary	27,585,126	1,905,632	29,490,758	7%
Contingency	1,720,591	61,433	1,782,024	4%
Total Preliminary Expenses	\$ 114,706,068	\$ 4,095,535 \$	118,801,603	4%



## Pending Budget Priorities – Tied to Additional State Funding


Develop New Programs & Support Growth in Awards of Value

Support Instructional Equipment for Program Enhancement

Enhance Student Services & Engagement to Ensure a Culture of Caring

Provide Updated Information Technology Campus Infrastructure & Implement IT Replacement/Aging Programs

Support Enhanced Student Services & Programs to Entire Service Area







Questions



#### Thank you!



Update on 2019-2024 Strategic Plan and Discussion of the Process for the 2024-2029 Strategic Plan

Dr. Natalie Villarreal, Executive Director of Strategic & Operational Initiatives





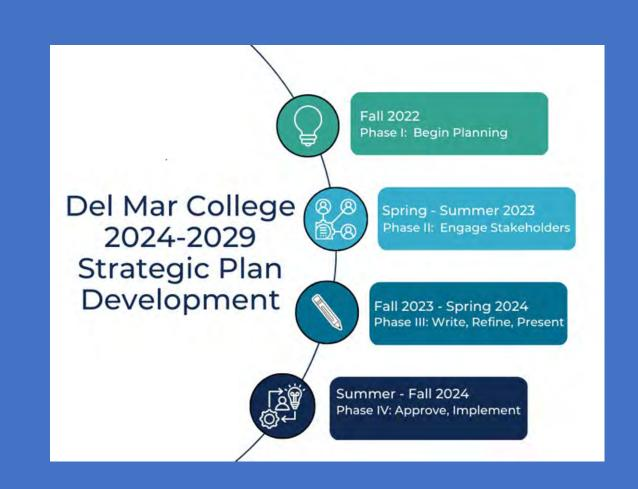
#### Aspire. Engage. Achieve.

#### 2019-2024 Strategic Plan

Approved by the Del Mar College Board of Regents on September 10, 2019

Operational Strategic Plan (with Institutional Strategies, Assignments, Measures, and Targets): Under Development





### Timeline

2024-2029 New Plan In Development

2018-2019 2019-2020 2020-2021 2021-2022 2022-2023

2023-2024

Plan
Developed
and
Approved

2019-2024 Plan Implemented and Monitored



#### DEL MAR COLLEGE

ASPIRE, ENGAGE, ACHIEVE,

#### VISION

This is what we aspire to achieve.

Del Mar College will be the premier choice for life-changing educational opportunities, provided by responsive, innovative faculty and staff who empower students to improve local and global communities.

#### MISSION

This defines what we are here to do.

Del Mar College is a multi-campus community college providing access to affordable degree and certificate programs, customized workforce development, and continuing education opportunities for the successful educational advancement and lifelong learning needs of our communities.



#### **CORE VALUES**

These are the characteristics that are important in how we do our work.

#### Student Learning and Success

Ensuring students gain the necessary knowledge, skills, and experience to achieve their goals of graduation, transfer, and/or personal enrichment.

#### **Excellence in Instruction**

Developing and delivering exceptional instruction that is tailored to a diverse student population.

#### Access

Providing opportunities to all persons who wish to participate and succeed in higher education through traditional and distance delivery formats.

#### Integrity

Demonstrating honesty, transparency, and clear communication with our stakeholders, our community, and with each other.

#### Accountability

Demonstrating responsible and ethical stewardship of the resources entrusted to us by our community.

#### Innovation


Dedicating attention to new ideas that lead to higher levels of achievement for faculty, staff, and students.

#### Diversity and Inclusion

Committing to a diverse and inclusive community that values, celebrates and learns from our differences and in which all people are treated with dignity and respect.

ASPIRE. ENGAGE. ACHIEVE

# YEAR 3 Strategic Plan: Aspire. Engage. Achieve.



#### **FALL 2021-SPRING 2022**

**G1:** Completion

**G2:** Recruitment and Persistence

G3: Academic Preparedness and Student Learning

**G4:** Learning **Environments** 

G5: Workforce
Development,
Community
Partnerships, and
Advocacy

G6: Financial Effectiveness and Affordability



#### **GOAL ONE: COMPLETION**

## CREATE cohesive and seamless pathways that GUIDE students to achieve their educational GOALS



#### GOAL ONE: COMPLETION KEY PERFORMANCE INDICATORS





I. Degrees & Certificates

Awarded

II. Graduation Rates (3 yr., 4 yr., 6 yr.)

III. Average time to complete an Associate degree

\* No. of DC students who enroll after HS

\*Degrees & Certificates

\*Amt of credit hours earned

V. Percentage of students enrolled Part-Time & Full-Time

VI. Transfer to a 4-Year Institution

#### Completion

Students at DMC are taking less time to complete a degree

4.9 Years

**TARGET: 4.5** 

MORE HS students are earning a College degree or Certificate by High School Graduation:

137 in 21-22

VS 105 in 17-18



**INCREASE** 

Economically
Disadvantaged
and Hispanic
students

COMPLETING

Students are taking less HOURS (classes) to complete an associate's degree:

2019- 94 hrs TO 2021-89 hrs TARGET- 83 HOURS

#### **GOAL TWO: RECRUITMENT & PERSISTENCE**

RECRUIT and attract students to DMC and provide resources to SUPPORT continuous enrollment until achievement of their ACADEMIC GOALS





## GOAL TWO: RECRUITMENT & PERSISTENCE

**KEY PERFORMANCE INDICATORS** 





I. Student Enrollment
(Credit & Continuing Education)

II. Increase No. of PELL Grant Recipients

III. Fall-to -Fall
Persistence Ratios

IV. Student Classification as Sophomores

### 21.7% TARGET is 25%

Recruitment & Persistence

4,332 DMC **students** were awarded the Federal Pell Grant

TARGET 4500 plus 3% increase/yr.

INCREASED Enrollment in the Continuing Education (CE)

Texas Workforce Commission Funding & Grants

4,711 students- 2020-2021

VS

2,037 students-2018-2019



#### **GOAL THREE: ACADEMIC PREPAREDNESS & STUDENT LEARNING**

## ACCELERATE student attainment of academic preparedness and ensure optimal levels of LEARNING in all instructional delivery formats



#### GOAL THREE: ACADEMIC PREPAREDNESS & STUDENT LEARNING

**KEY PERFORMANCE INDICATORS** 





I. Percentage of students who require developmental coursework

II. Percentage of academically unprepared students who satisfy the TSI within 2 years

III. Percentage of academically unprepared students completing a college-level course in the subject they entered "not ready" within 2 years

IV. Course Completion Rates

Academic Preparedness

&

Student

Learning

Increase in academically unprepared students who were able to pass the READING TSI within 2 years



FTIC student unprepared to take a MATH or READING College Course who PASSED a college course within 2 Years

MATH 13.9%-2019 vs 17%-2021

READING 18.6%-2019 to 28.8%-2021

Targets are 20% and 30%

#### **GOAL FOUR: LEARNING ENVIRONMENTS**

Provide ENGAGING, effective, and student-ready ENVIRONMENTS with accomplished and QUALIFIED personnel to facilitate learning and productivity



#### GOAL FOUR: LEARNING ENVIRONMENTS

KEY PERFORMANCE INDICATORS





I. Average state compensation rates, compared to DMC

II. Annual Safety & Security
Report
(Clery Act)

III. Ad Astra/Viking Scheduler
Space Utilization

### Learning Environments

DMC maintains compensation rates in the Top Quartile of the State averages for Community Colleges

DMC RANKS 6<sup>th</sup> in Texas for faculty pay

DMC complies with the
Clery Act and the
Violence Against Women
Act
(VAWA)





## GOAL FIVE: WORKFORCE DEVELOPMENT, COMMUNITY PARTNERSHIPS, AND ADVOCACY

STRENGTHEN connections with workforce and COMMUNITY partners, educational agencies and governmental bodies and officials





#### GOAL FIVE: WORKFORCE DEVELOPMENT, COMMUNITY PARTNERSHIPS, AND ADVOCACY





I. Graduate Job Placement Data

II. Licensure and Certification Pass Rates

III. Number of Industry Supported Programs







Graduate Job Placement Rate 85.1%

(2020)

91% Licensure & Certificate passing rate (2020)

Advocacy Work at the State & Federal Level (February 2022)

#### **GOAL SIX:FINANCIAL EFFECTIVENESS & AFFORDABILITY**

### ENSURE financial capacity, demonstrate fiscal STEWARDSHIP, and maintain AFFORDABILITY for students



## GOAL SIX: FINANCIAL EFFECITIVESS & AFFORDABILITY





I. Average Tuition & Fees

II. Scholarships

III. Composite Financial Indicator

IV. Return on Net Position Ratio

V. Operation Margin Ratio

VI. Primary reserve ratio

VI. Viability Ratio

Meet the State
Standard for the
Composite
Financial
Indicator

Maintain reasonable tuition and fees compared to other TEXAS

2-Year Institutions

FINANCIAL EFFECTIVENESS &

**AFFORDABILITY** 

State Standard for Primary reserve ratio and Viability ratio Meet the State Standard for the Operating Margin Ratio



## Continued WORK

## Increase

## Decrease

Completion Full-Time Transfer Rates
Enrollment Maintain
Scholarship

Awards

FTIC Students
Requiring
Developmental
Education

Amount of time to degree

Amount of Time to score college ready on TSI



Fall 2022 Phase I: Begin Planning

Del Mar College 2024-2029 Strategic Plan Development



Spring - Summer 2023 Phase II: Engage Stakeholders



Fall 2023 - Spring 2024 Phase III: Write, Refine, Present





Summer - Fall 2024 Phase IV: Approve, Implement

Planning	Launch, Environme	ntal Scan, Analysis	Final Analysis, Write, Refine, Present		Approve, Implement
Fall 2022	Spring 2023	Summer 2023	Fall 2023	Spring 2024	Summer - Fall 2024
BOR Workshop: Launching new Plan (September 2022)	Announce Plan development	Summer Academy June 23rd	BOR October 2023 Plan Process Update	Solicit feedback on Plan drafts; refine	Present 2024-2029 Plan for BOR approval June 2024
	Onboard Steering Committee (March 6th)	Data Analysis (In Progress)	Continue Final Focus Groups	BOR Draft plan February 2024	BOR Close 2019-2024 Plan/ Launch 2024-2029 August 2024
	Online surveys In Progress	BOR: 88 <sup>th</sup> Legislative Recap: Finance Commission Community Colleges Presentation	Solicit feedback	Revise plan	
	Face-to-face focus groups (Internal & External) (In Progress)	BOR Plan Process Update June 2023	Final Data Analysis		
	BOR Workshops: Visionary Planning & External Trends April 28 <sup>th</sup>		Develop initial draft of plan		
				DW	

Phase III:

Phase II:

Phase I:



Phase IV:

## PHASE TWO: ENGAGING STAKEHOLDERS

### **INTERNAL STAKEHOLDERS**

Full Time Faculty
Part-Time Faculty
Continuing Education Instructors
Non-Exempt Staff
Exempt Staff
Academic Transfer Students
Students Who are Parents
Continuing Education Students
Career & Technical Education Students
Early College High School Students
Veteran Students

### **EXTERNAL STAKEHOLDERS**

DMC Advisory Committee Chairs Non-Profit Organizations

**Banking** 

**Corpus Christ Army Depot** 

**City of Corpus Christi Council Members** 

**Corpus Christi Literacy Council** 

**Texas Oil & Gas Association** 

**NAACP** 

**Valero** 

**Corpus Christi ISD** 

Hospitality

Healthcare

**Nueces County** 

**DMC Parents** 

**School of Science & Technology** 

**Corpus Christi Regional Economic** 

**Development Center** 

**CC Black Chamber of Commerce** 

**University of the Incarnate Word** 

**Education to Excellence** 

**Buc Days Corpus Christi** 

**Downtown Management District** 


**Exxon Mobile** 

**AEP Texas** 

Wittigs

Flour Bluff ISD

## **PHASE TWO: Launch Environmental Scan Analysis**





## **PHASE TWO: Launch Environmental Scan Analysis**







Phase II:
Environmental Scan
Surveys
Focus Groups

Preliminary Findings

## **STRENGTHS**

STUDENT SERVICES

Convenience & Value

Administration Advocates

Community Involvement
Continuing Education

Transfer & CE Programs

## **CHALLENGES**

**COMMUNICATION** 

Internal & External

Advising & Registration

Professional Development

Childcare for students

Technology

Phase II:
Environmental Scan
Surveys
Focus Groups

Preliminary Findings Cont.



## **OPPORTUNITIES**

### **PROGRAM ALIGNMENT**

Internal and with K-12

**Strategic Communication** 

**Financial Aid** 

Funding through Increased Partnerships

Safety on Campus

Community Access to College

## **THREATS**

**ENROLLMENT** 

**Technology** 

Competition from other Institutions

Legislation

**Campus Safety** 

Hiring Qualified Personnel

Looking Back, Moving Forward: The Legacy & Future of Del Mar College

## 2024-2029 Strategic Planning Process NEXT STEPS

**Close Survey** 

July

**Complete Face to Face Focus Groups** 

**SEPTEMBER** 

## **Complete Data Analysis**

**SEPTEMBER** 



## **Board of Regents Strategic Planning Workshop**

**AUGUST 8th, 2023** 

**Executive Team Workshop** 

SEPTEMBER 2023



"[Strategic planning is] the narrative map that communicates where an organization wants to go and identifies how it intends to get there."

Sanagahan, 2009

Del Mar College engages in a five-year Strategic Planning cycle. From the first formal Strategic Plan - Access to Excellence, 2009-2014 - to the current planning process for 2024-2029, Del Mar staff engage a variety of stakeholders in the process. Faculty, staff, and students, along with community leaders - each group is important in determining the goals and objectives Del Mar College wants to attain in the five-year cycle and developing a plan and strategies to reach those goals.



2019 - 2024 STRATEGIC PLAN »



2024 - 2029 STRATEGIC PLAN »



STRATEGIC PLANNING ARCHIVE »

### STAFF

**Dr. Natalie Villarreal**Executive Director of
Strategic & Operational Initiatives

**Dr. Sydney Saumby**Director of Accreditation & Assessment

Dr. Lucy James
Assessment Specialist


#### RESOURCES

- DMC Student Achievement
- DMC Data Dashboard
- Society for College and University
   Planning Strategic Planning
- Community College Survey of Student Engagement (CCSSE)

#### **HELPFUL LINKS**

- DMC Accreditation
- The Southern Association of Colleges and Schools Commission on Colleges
- Strategic Planning SharePoint site (log in required)

## **QUESTIONS**





## 2019-2024 Strategic Plan

Approved by the Del Mar College Board of Regents on September 10, 2019

**UPDATED AUGUST 2022** 

### DEL MAR COLLEGE

### **VISION**

### This is what we aspire to achieve.

Del Mar College will be the premier choice for life-changing educational opportunities, provided by responsive, innovative faculty and staff who empower students to improve local and global communities.

### **MISSION**

### This defines what we are here to do.

Del Mar College is a multi-campus community college providing access to affordable degree and certificate programs, customized workforce development, and continuing education opportunities for the successful educational advancement and lifelong learning needs of our communities.

### **CORE VALUES**

These are the characteristics that are important in how we do our work.

### **Student Learning and Success**

Ensuring students gain the necessary knowledge, skills, and experience to achieve their goals of graduation, transfer, and/or personal enrichment.

### **Excellence in Instruction**

Developing and delivering exceptional instruction that is tailored to a diverse student population.

### Access

Providing opportunities to all persons who wish to participate and succeed in higher education through traditional and distance delivery formats.

### Integrity

Demonstrating honesty, transparency, and clear communication with our stakeholders, our community, and with each other.

### **Accountability**

Demonstrating responsible and ethical stewardship of the resources entrusted to us by our community.

### Innovation

Dedicating attention to new ideas that lead to higher levels of achievement for faculty, staff, and students.

### **Diversity and Inclusion**

Committing to a diverse and inclusive community that values, celebrates and learns from our differences and in which all people are treated with dignity and respect.

### **PLAN OVERVIEW**

Goal One: Completion

Goal Two: Recruitment and Persistence

Goal Three: Academic Preparedness and Student Learning

Goal Four: Learning Environments

Goal Five: Workforce Development, Community Partnerships,

and Advocacy

Goal Six: Financial Effectiveness and Affordability

### **PLAN COMPONENTS**

- Goals: Broad, priority areas
- **Key Performance Indicators (KPIs):** Describe how we will measure progress toward meeting our goals (Thresholds and Targets included in the Operational Plan)
- Objectives: What we wish to accomplish
- Institutional Strategies: How the college will accomplish its objectives (included in Operational Plan)

## Goal One: Completion

Create coherent and seamless pathways that guide students to achieve their educational goals.

### **KPIs**

- Number of degrees and certificates awarded
- Graduation rates (3yr, 4yr, 6yr)
- Average time to complete an associate degree
- Average semester credit hours (SCH) attempted when completing an associate degree
- Percentage of students enrolled part-time and full-time
- Transfer to a four-year institution
- **Dual Credit success**

### **Objectives**

- O1: Credentials Completed. Increase the number of students earning degrees and/or certificates each year.
- O2: Time and Semester Credit Hours to Completion. Decrease the amount of time and the number of excess credit hours that a student attempts in pursuit of an Associate degree or certificate.
- O3: Full-Time Enrollment. Increase the number of students who are enrolled full-time.
- O4: Dual Credit Matriculation. Increase the percentage of dual credit students who matriculate to Del Mar College after high school graduation to complete a



### Goal Two: Recruitment and Persistence

Recruit and attract students to Del Mar College and provide resources to support continuous enrollment until achievement of their educational goals.

### **KPIs**

- Student enrollment
- Number of Pell grant recipients
- Fall-to-Fall persistence rates
- Student classification % of sophomores

### **Objectives**

- O1: **Educational Opportunities.** Expand and promote educational opportunities throughout the College's service area and seek to recruit both traditional and non-traditional students.
- O2: **On-Boarding.** Simplify on-boarding (enrollment, advising, and registration) processes. **(UPDATED)**
- O3: **Persistence.** Increase the percentage of students who persist from year to year and term to term.
- O4: **Student Engagement.** Keep students engaged and on-campus through co-curricular activities and support services.
- O5: **Student Communication.** Strengthen communication with students regarding available support services.
- O6: **Course Scheduling.** Improve course scheduling processes to allow students to build cohesive and efficient course schedules.
- O7: **Post-COVID Support.** Connect with, re-engage, and provide supports to students who were impacted by the COVID-19 pandemic. (**NEW**)



## Goal Three: Academic Preparedness and Student Learning

Accelerate student attainment of academic preparedness and ensure optimal levels of learning in all instructional delivery formats.

### **KPIs**

- Percentage of students who require developmental coursework
- Percentage of academically unprepared students who satisfy TSI within 2 years
- Percentage of academically unprepared students completing a college-level course in the subject they entered not ready (math, reading, writing) within 2 years
- Course completion rates (traditional, online, and hybrid formats)

### **Objectives**

- O1: **Academic Preparedness.** Decrease the number of students who require developmental coursework.
- O2: **Acceleration of Academic Preparedness.** Provide curricular options and instructional supports for academically unprepared students to accelerate attainment of academic preparedness and completion of college-level coursework.
- O3: **General Education and Program Outcomes.** Ensure students are achieving college-level general education learning outcomes and program-level learning outcomes.
- O4: **Instructional Supports.** Provide excellent instructional supports to aid in students' successful completion of coursework in all modalities.



### Goal Four: Learning Environments

Provide engaging, effective, and student-ready environments with accomplished and qualified personnel to facilitate learning and productivity.

### **KPIs**

- Average state compensation rates, comparison to DMC
- Annual Safety and Security Report (Cleary Act)
- Ad Astra/Viking Scheduler space utilization

### **Objectives:**

- O1: Personnel Recruitment. Recruit and retain exceptional faculty and staff.
- O2: **Professional Growth.** Invest in professional growth and leadership development opportunities for faculty and staff.
- O3: **Internal Communication.** Foster strong lines of internal communication among all areas of the college.
- O4: **Facilities.** Develop new and renovated facilities to meet the needs of 21st century students.
- O5: Safety. Provide a safe and secure environment that is conducive to learning.
- O6: **Automated Processes.** Develop automated processes to increase efficiency and effectiveness in all college operations.
- O7: **Equity:** Transform college practices to target and eliminate specific barriers to student success and address students' needs by centering equity with all practices. **(NEW)**



# Goal Five: Workforce Development, Community Partnerships, and Advocacy

Strengthen connections with workforce and community partners, educational agencies, and governmental bodies and officials.

### **KPIs**

- Graduate job placement data
- Licensure and certification pass rates

### **Objectives:**

- O1: **Educational Offerings.** Align college educational offerings with the needs of its communities and workforce partners through credit, continuing education, and corporate training programs.
- O2: Employment. Increase the number of graduates who attain employment in their fields.
- O3: **Collaboration.** Collaborate with key stakeholders to advance the educational and economic development goals for the region.
- O4: **Communication with Community.** Provide on-going and consistent communication with our communities regarding college successes, progress, and stewardship of resources.
- O5: Advocacy. Advocate for the needs of the college on local, state, and national levels.



## Goal Six: Financial Effectiveness and Affordability

Ensure financial capacity, demonstrate fiscal stewardship, and maintain affordability for students.

### **KPIs**

- Average tuition and fees for TX community colleges; comparison to DMC
- Scholarships awarded by the DMC Foundation
- Composite Financial Indicator
- Return on net position ratio
- Operating margin ratio
- Primary reserve ratio
- Viability ratio

### **Objectives:**

- O1: Affordability. Maintain affordable tuition and fees to support student access and success.
- O2: **Resource Allocation.** Manage funds so that resource allocation is optimally aligned to support programs and services.
- O3: **Fundraising**. Partner with the Del Mar College Foundation to increase fundraising for scholarships and other student and college needs.
- O4: **Grants.** Increase external funding opportunities through federal, state, corporate, and local grants.
- O5: **State Funding.** Advocate on behalf of community colleges at the state and federal levels to achieve and maintain adequate levels of funding to support programs and services.





For more information on DMC's 2019-2024 Strategic Plan, visit

delmar.edu/offices/PIE/strategic-planning.html







2019-2024 Strategic Plan Aspire. Engage. Achieve.

# KEY PERFORMANCE INDICATORS YEAR 3: 2021-2022 SNAPSHOT REPORT

August 2022

Office of Planning & Institutional Effectiveness



### Vision

This is what we aspire to achieve.

Del Mar College will be the premier choice for life-changing educational opportunities, provided by responsive, innovative faculty and staff who empower students to improve local and global communities.

### Mission

This defines what we are here to do.

Del Mar College is a multi-campus community college providing access to affordable degree and certificate programs, customized workforce development, and continuing education opportunities for the successful educational advancement and lifelong learning needs of our communities.

### **Core Values**

These are the characteristics that are important in how we do our work.

### **Student Learning and Success**

Ensuring students gain the necessary knowledge, skills, and experience to achieve their goals of graduation, transfer, and/or personal enrichment.

### **Excellence in Instruction**

Developing and delivering exceptional instruction that is tailored to a diverse student population.

#### **Access**

Providing opportunities to all persons who wish to participate and succeed in higher education through traditional and distance delivery formats.

### Integrity

Demonstrating honesty, transparency, and clear communication with our stakeholders, our community, and with each other.

### Accountability

Demonstrating responsible and ethical stewardship of the resources entrusted to us by our community.

### Innovation

Dedicating attention to new ideas that lead to higher levels of achievement for students, faculty, and staff.

### **Diversity and Inclusion**

Committing to a diverse and inclusive community that values, celebrates and learns from our differences and in which all people are treated with dignity and respect.

### **Plan Overview**

**Goal One: Completion** 

**Goal Two: Recruitment and Persistence** 

**Goal Three: Academic Preparedness and Student Learning** 

**Goal Four: Learning Environments** 

**Goal Five: Workforce Development, Community Partnerships, and Advocacy** 

**Goal Six: Financial Effectiveness and Affordability** 

### **Report Components**

**Goals**: Broad, priority areas. Key Performance Indicators (KPIs) have been identified for each of the Strategic Plan Goals.

**Key Performance Indicators (KPIs)**: Describe how the College measures progress toward meeting its goals.

- **KPI Thresholds** are expectations set by the College to define its own acceptable level of achievement (minimum target; usually aligned with baseline data).
- **KPI Targets** are the College's expectations for improvement; aspirational targets that define what the College intends to achieve (improvement/aspirational target).

Data Findings: Describe how the College is performing for each KPI.

- The two most recent years of available data for each KPI is provided as part of the data findings. Change between the two years is also indicated.
- The most recent year of KPI data is compared to the identified KPI Threshold and Target.
  - If the indicator met or exceeded the KPI Threshold and/or Target, this field was coded in green.
  - o If the indicator did not meet or exceed the KPI Threshold and/or Target, this field was coded in **red**.
  - There are several KPI Targets with a projected date of attainment. In these
    instances, a color-coded designation was not made unless the College had already
    met or exceeded the KPI Target set for the projected date of attainment.

### **Goal One: Completion**

Create coherent and seamless pathways that guide students to achieve their educational goals.

### **KEY PERFORMANCE INDICATORS**

### Credit Programs - Number of degrees and certificates awarded

	Number of Degrees and Certificates Awarded									
	2019	2020	2021	Change	KPI Threshold	KPI Target 2025				
All Students	1,846	1,752	1,837	- 9	2,000	2,400				
Disaggregated by Ethnicity										
African American	61	57	33	- 28	40	80				
Hispanic	1,224	1,182	1,287	+ 63	1,200	1,780				
Disaggregated by Socioeconomic Status										
<b>Economically Disadvantaged</b>										
Students	867	846	985	+ 118	900	1,080				

Degrees and certificates awarded (All credit students). Economically disadvantaged students are those receiving Pell at any time. Targets are aligned with DMC's 60x30TX Institutional Targets. Data Source: THECB Accountability System

### Graduation rates (3-year, 4-year, 6-year)

3 - Year Graduation Rate								
					KPI	KPI		
	2019	2020	2021	Change	Threshold	Target 2024		
Del Mar College	17.8%	14.4%	14.9%	- 2.9	15%	20%		
TX Large Colleges Cohort	19.5%	20.4%	22.6%	+ 3.1				
		4 - Year Grad	duation Rate					
					KPI	KPI		
	2019	2020	2021	Change	Threshold	Target 2024		
Del Mar College	21.9%	24.6%	20.2%	- 1.7	20%	25%		
TX Large Colleges Cohort	28.2%	30.0%	30.3%	+ 2.1				
		6 - Year Grad	duation Rate					
					KPI	KPI		
	2019	2020	2021	Change	Threshold	Target 2024		
Del Mar College	29.6%	30.3%	29.8%	- 0.5	22%	28%		
TX Large Colleges Cohort	39.9%	42.7%	41.6%	+ 1.7				

First-time, full-time entering degree-seeking students who enrolled in a minimum of 12 SCH their first fall semester who graduated from the same or another Texas public or independent institution. Includes data on credit programs only. Dual credit students are not included in this data set; they are not labelled as first time in college (FTIC) until after they graduate from high school. Data Source: THECB Accountability System

### Average time to complete an associate degree

Time to Completion									
2019 2020 2021 Change Threshold									
	2019	2020	2021	Change	Threshold	Target 2024			
Del Mar College	4.9 Years	5.1 Years	4.9 Years	+ 0.0 Years	5 Years	4.5 Years			
TX Large Colleges Cohort 3.8 years 3.8 years - 0.1 Years									

The average length of time in years to complete an associate degree. Includes all credit students completing an associate degree who have not earned prior associate-level or higher-level degrees in Texas. Dual credit and development education hours are excluded. The College seeks to decrease students' time to completion. Data Source: THECB Accountability System.

### Average semester credit hours (SCH) attempted when completing an associate degree

Semester Credit Hour to Degree							
KPI							
	2019	2020	2021	Change	Threshold	Target 2024	
Del Mar College	94	91	89	- 5 SCH	93	83	
TX Large Colleges Cohort	82	86	86	+ 4 SCH			

The average attempted semester credit hours (SCH) to complete an associate degree. Includes all credit students completing an associate degree who have not earned prior associate-level or higher-level degrees in Texas. Dual credit and development education hours are excluded. The College seeks to decrease the amount of SCH that students attempt in addition to the SCH requirements of an associate degree. Data Source: THECB Accountability System.

### Percentage of students enrolled part-time and full-time

Enrollment Status: Full-Time and Part-Time									
Fall 2019 Fall 2020 Fall 2021 Change KPI KPI Threshold Target 2024									
Full-Time	27.3%	19%	19%	- 8.3	27%	35%			
Part-Time	Part-Time 72.7% 81% 81% + 8.3 73% 65%								

Full-time status is defined as being enrolled in 12 or more SCH. Data includes all students enrolled in credit programs during the semesters identified. Dual credit students are excluded. Data Source: DMC Office of Institutional Research.

### Transfer to a four-year institution

Transfer Rate									
					KPI	KPI			
	2019	2020	2021	Change	Threshold	Target 2024			
Del Mar College	12.4%	14.2%	12.1%	- 0.3	10%	17%			
TX Large Colleges Cohort									

Data includes students who entered college for the first time at a two-year institution and then transferred to a four-year institution within six years. This does not include students who were concurrently enrolled at a four-year institutions or students who had transferred from a two-year institution to a four-year institution in previous years. Includes data on credit programs only. Additionally, data does not include dual credit students, because they are not labelled as first time in college (FTIC) until after they graduate from high school. Source: THECB Accountability System.

### **Dual credit success**

High School Seniors Enrolled in Dual Credit									
	2017-2018	2018-2019	2019-2020	2020-2021	2021-2022				
Number of Students in Cohort	1222	1395	1325	1220	1186				
Students Earning a College Degree or Certificate by H.S. Graduation	105 (8.6%)	141 (10.1%)	134 (10.11%)	114 (9.3%)	137 (11.5%)				
Students Matriculating to DMC within one year of Completing H.S.	420 (34.3%)	465 (33.3%)	401 (30%)	346 (28.4%)	Pending				
Students Earning a College Degree or Certificate at DMC within one year of Completing H.S.	168 (13.7%)	164 (11.8%)	128 (9.7%)	160 (13.1%)	Pending				

Includes high school students enrolled in Dual Credit at Del Mar College during either the fall or spring semesters of the academic year identified. Does not include students enrolled in Continuing Education dual credit programs. Does not include Occupational Skills Awards earned. Students identified in each category may be duplicated. Example: A student may earn an award by high school graduation and matriculate to DMC within one year of completing high school. Data Source: DMC Office of Institutional Research.

New KPI measures - Thresholds and Targets pending

### **Goal Two: Recruitment and Persistence**

Recruit and attract students to Del Mar College and provide resources to support continuous enrollment until achievement of their educational goals.

### **KEY PERFORMANCE INDICATORS**

### Student enrollment

Student Enrollment – Credit Programs									
	KPI KPI								
	Fall 2019	Fall 2020	Fall 2021	Change	Threshold	Target Fall 2021			
<b>Headcount – Credit Students</b> 12,008 10,678 10,395 - 1,613 11,000 12,500									

Headcount credit students: Fall credit headcount including dual credit students and not including fall flex students. Note: A student is counted only once regardless of the number of classes enrolled in as reported on CBM001. Data Source Credit Student Headcount: THECB Accountability System.

Student Enrollment – Continuing Education								
					KPI	KPI		
	2018-2019	2019-2020	2021-2022	Change	Threshold	Target		
Continuing Education	9,892	7,125	6,353	- 2,767 (-28%)	Maintain enrollment annually	5% increase annually		
Corporate Services	3,555	1,876	1,912	- 1,679	2,250	2,365		
Texas Workforce Commission Funding and Grants	2037	2,806	4,711	+ 769 (137%)	Maintain enrollment annually	5% increase annually		
Transportation Training	442	475	502	+ 33	460	470		

Continuing Education data reflects student headcount. Source: Office of Institutional Research. Texas Workforce Commission Funding and Grants includes both Continuing Education and Corporate Services enrollment (excludes DOL Apprenticeships).

Transportation Training data reflects student headcount. Data Source: Office of Workforce Development and Corporate Services.

### **Number of Pell grant recipients**

Pell Grant Recipients								
					KPI	KPI		
	2019	2020	2021	Change	Threshold	Target 2024		
					4,500	3% increase in		
Del Mar College	4,525	4,558	4,332	- 226	students per	recipients		
					year	each year		

Number of students awarded Federal Pell funds within an academic year. Data Source: THECB Financial Aid Database Report.

### Fall-to-Fall persistence rates

1 Year Persistence Rate								
					KPI	KPI		
	2019	2020	2021	Change	Threshold	Target 2024		
Del Mar College	66.3%	54.7%	58.3%	- 8.0	60%	65%		
TX Large Colleges Cohort	67%	62.2%	66%	- 1.0				
		2 Year Pe	rsistence Ra	te				
					KPI	KPI		
	2019	2020	2021	Change	Threshold	Target 2024		
Del Mar College	45.6%	43.3%	46.6%	+ 1.0	48%	55%		
TX Large Colleges Cohort	52.8%	52.0%	49.5%	- 3.3				

One-year and two-year persistence rates for first-time, degree-seeking undergraduates enrolled in at least 12 semester credit hours in the fall who are enrolled at the same or another Texas public or private institution. Includes students enrolled in credit programs only. Dual credit students not included; labelled as FTIC after they graduate high school. Data Source: THECB Accountability System.

### Student classification - % of sophomores

Student Classification							
KPI KPI						KPI	
	Fall 2019	Fall 2020	Fall 2021	Change	Threshold	Target 2024	
Sophomores	18.3%	21.6%	21.7%	3.4	20%	25%	

Percentage of all credit student enrolled who have completed at least 30 semester credit hours (SCH) but not more than 72 SCH. Includes students enrolled in dual credit. Excludes students who have earned prior associate degrees or higher. Excludes Flex Entry Students. Data Source: DMC Statistical Profile.

### **Goal Three: Academic Preparedness and Student Learning**

Accelerate student attainment of academic preparedness and ensure optimal levels of learning in all instructional delivery formats.

### **KEY PERFORMANCE INDICATORS**

### Percentage of students who require developmental coursework

Percentage of FTIC Students Requiring Developmental Coursework						
KPI KPI						KPI
	Fall 2019	Fall 2020	Fall 2021	Change	Threshold	Target 2024
FTIC Students	67.7%	68.8%	73%	5.3	66%	60%

First-time-in-college (FTIC) students, enrolled in credit programs in the fall semester. Dual credit students are not included in this data set; they are not labelled as first time in college (FTIC) until after they graduate from high school. Data Source: DMC Statistical Profile.

### Percentage of academically unprepared students who satisfy TSI within 2 years

Math								
					KPI	KPI		
	2019	2020	2021	Change	Threshold	Target 2024		
Del Mar College	23.7%	23.7%	16.3%	- 7.4	25%	30%		
TX Large Colleges Cohort	37.8%	41.2%	31.6%	- 6.2				
			Reading					
					KPI	KPI		
	2019	2020	2021	Change	Threshold	Target 2024		
Del Mar College	44.3%	51.1%	49.5%	- 5.2	48%	55%		
TX Large Colleges Cohort	54.1%	55.6%	43.3%	- 10.8				
			Writing					
					KPI	KPI		
	2019	2020	2021	Change	Threshold	Target 2024		
Del Mar College	38.8%	63.8%	27.3%	- 11.5	57%	65%		
TX Large Colleges Cohort	51.1%	54.7%	25.9%	- 25.2				

Of the first-time summer/fall entering (non-flex entry) degree-seeking students who did not meet the college readiness standard and were not TSI exempted, the percent of students who satisfied TSI requirements in 2 years. Dual credit students not included. Data Source: THECB Accountability system.

### Percentage of academically unprepared students completing a college-level course in the subject they entered not ready (math, reading, writing) within 2 years

Math							
					KPI	KPI	
	2019	2020	2021	Change	Threshold	Target 2024	
Del Mar College	13.9%	12.7%	17.1%	+ 3.2	15%	20%	
TX Large Colleges Cohort	21.5%	26.2%	30.5%	+ 9.0			
		R	eading				
					KPI	KPI	
	2019	2020	2021	Change	Threshold	Target 2024	
Del Mar College	18.6%	26.8%	28.8%	+ 10.2	24%	30%	
TX Large Colleges Cohort	41.7%	43.9%	44.4%	+ 2.7			
		١	Vriting				
					KPI	KPI	
	2019	2020	2021	Change	Threshold	Target 2024	
Del Mar College	24.7%	44.8%	26.6%	+ 1.9	32%	37%	
TX Large Colleges Cohort	33.1%	36.4%	31.5%	- 1.6			

Unprepared first-time summer/fall entering (non-flex entry) degree-seeking students in each subject are tracked to determine whether they successfully complete a college-level course in the subject they entered not ready (math, reading, writing) within 2 years. Dual credit students not included. Data Source: THECB Accountability system.

### Course completion rates (face-to-face, online, and hybrid formats)

Traditional Students (Non-Dual Credit) Course Completion Rates (Grades A-C)								
Course Delivery Method	Fall 2019	Fall 2020*	Fall 2021	Change	KPI Threshold	KPI Target 2024		
Face-to-Face	68.52%	80.40%	69.46%	0.94	Course completion rates for all course	Course		
Online	64.97%	67.59%	63.04%	-1.93	delivery methodologies will be within 20	for all course delivery methodologies		
Hybrid	84.21%	79.19%	78.27%	-5.94				
Overall	70.48%	69.64%	67.40%	-3.08	percentage points of each other.	will be within 5 percentage points of each other.		

Includes course completion rates for all traditional (non-dual credit) students enrolled in credit coursework. Developmental education coursework is included. [\*In response to COVID-19 conditions, DMC offered significantly fewer face-to-face courses in Fall 2020, which may account for the noteworthy change in face-to-face completion rates.] Source: DMC Office of Institutional Research (IR).

Dual Credit Students Course Completion Rates (Grades A-C)								
Course Delivery Method	Fall 2019	Fall 2020*	Fall 2021	Change	KPI Threshold	KPI Target 2024		
Face-to-Face	89.84%	85.94%	92.57%	2.73	Course completion rates for all course	completion rates		
Online	82.98%	83.16%	83.39%	0.41	delivery methodologies will be within 20 percentage points of each other.	for all course delivery methodologies		
Overall	85.82%	83.96%	83.69%	-2.13		will be within 5 percentage points of each other.		

Includes course completion rates for all dual credit students enrolled in credit coursework. There were no dual credit course sections that were offered in hybrid format. [\*In response to COVID-19 conditions, DMC offered significantly fewer face-to-face courses in Fall 2020, which may account for the noteworthy change in face-to-face completion rates.] Source: DMC Office of Institutional Research (IR).

### **Goal Four: Learning Environments**

Provide engaging, effective, and student-ready environments with accomplished and qualified personnel to facilitate learning and productivity.

### **KEY PERFORMANCE INDICATORS**

### Average state compensation rates, comparison to DMC

	Average State Compensation Rates									
					KPI	KPI				
	2019	2020	2021	Change	Threshold	Target				
Del Mar College Faculty	According to the TCCTA Faculty Salary Survey, Del Mar College ranked 6th with an average salary of \$68,550.00	Survey, Del Mar College ranked 5th	According to the TCCTA Faculty Salary Survey, Del Mar College ranked 6th with an average 9 month salary of \$70,340.00	+\$1,790 in average annual salary	that are	Maintain compensation rates that are in the top quartile of the state averages for community colleges.				
Del Mar College Staff	N/A	Of the 69 benchmarked positions listed on the TASB 20/21 Salary Survey, 86% of DMC positions were above the state averages for Texas community colleges.	_	positions	I the state averages	Of the benchmarked positions listed on the TASB Salary Survey, 90% of DMC positions will be above the state averages for Texas community colleges.				

Data Source: Office of Human Resources.

### **Annual Safety and Security Report (Cleary Act)**

	Annual Safety and Security Report								
	2019	2020	2021	KPI Threshold	KPI Target				
Del Mar College	Sept. 2019 and is	compliance with the Cleary Act and the VAWA	2021 and is published on the College website. The	•	Maintain compliance with the Cleary Act and the Violence Against Women Act (VAWA) and seek to improve safety of learning environment through security awareness and crime prevention activities.				

Data Source: DMC Security Office.

### **Strategic Scheduling**

Strategic Scheduling									
				KPI	KPI				
	2019	2020	2021	Threshold	Target 2024				
Del Mar College	Ad Astra space utilization reports are available for 2019. The College is working with Ad Astra to conduct efficiency analysis to streamline course scheduling processes.	The College is working with Ad Astra to conduct efficiency analysis to streamline	Ad Astra reports are available for 2021. The College is working with Ad Astra to conduct efficiency analysis to streamline course scheduling processes.	teaching space utilization levels using Ad Astra data reports.	Monitor and improve teaching space utilization levels using Ad Astra data reports; increase knowledge of and systematic use of Ad Astra reports among College leaders.				

Data Source: Ad Astra/Viking Scheduler

# **Goal Five: Workforce Development, Community Partnerships, and Advocacy**

Strengthen connections with workforce and community partners, educational agencies, and governmental bodies and officials.

#### **KEY PERFORMANCE INDICATORS**

#### **Graduate job placement rate**

Working or Enrolled Within One Year									
	KPI	KPI							
	2018 2019 2020 Change Thres								
Del Mar College	87%	91%							
<b>TX Large Colleges Cohort</b> 87.9% 86.6% 87% -0.9 pts.									

Students found working or enrolled in Texas within one year after earning a degree or certificate (credit programs). Data Source: THECB Accountability System.

#### Licensure and certification pass rates

Licensure Pass Rates								
					KPI	KPI		
	2018	2019	2020	Change	Threshold	Target 2024		
Del Mar College	90.6%	91.8%	91%	0.4 pts.	85%	95%		
TX Large Colleges Cohort	85.6%	86.2%	88%	2.4 pts.				

Includes 17 DMC credit programs that require licensure exams for entry into the profession. Data Source: DMC Office of Institutional Research (IR).

## **Goal Six: Financial Effectiveness and Affordability**

Ensure financial capacity, demonstrate fiscal stewardship, and maintain affordability for students.

#### **KEY PERFORMANCE INDICATORS**

#### Average tuition and fees

Average Tuition and Fees for 15 Semester Credit Hours (SCH)								
					KPI	KPI		
	2020	2021	2022	Change	Threshold	Target		
Del Mar College	\$1,660	\$1,660	\$1,690	+ \$30	Manitar TV noor	Monitor TX peer college averages and		
TX Large Colleges Cohort	\$1,588	\$1,621	\$1,660	+ \$72	Monitor TX peer college averages in	maintain tuition and fees that are		
TX All Community Colleges	\$1,380	\$1,386	\$1,550	+ \$170		reasonable and in alignment with regional and economic contexts.		

Data Source: THECB Accountability System.

#### Scholarships awarded by the DMC Foundation

		Scholarshi	os Awarded			
					KPI	KPI
	2019	2020	2021	Change	Threshold	Target
Del Mar College	\$1,827,994 awarded to 1,784 students	\$1,683,043 in scholarships to 1,720 students	\$1,488,878 awarded to 1,484 students	-\$339,116 in scholarships -300 students	Maintain the amount of scholarship funding provided to students annually.	Increase the amount of scholarship funding provided to students by 5% annually.

Data Source: Office of Development.

#### **Composite financial indicator**

Composite Financial Indicator							
					KPI	KPI	
	2019	2020	2021	Change	Threshold	Target	
						Exceed the state standard for the	
Del Mar College	5.89	5.59	6.7	0.81	composite financial	composite financial	
					indicator (2.00).	indicator.	

Data Source: THECB Financial Condition Analysis of Texas Public Community College Report.

#### Return on net position ratio

Return on Net Position Ratio								
					KPI	KPI		
	2019	2020	2021	Change	Threshold	Target		
Del Mar College	13.1%	7.1%	11.2%	-1.9 pts.		Exceed the state standard for the net position ratio.		

Data Source: THECB Financial Condition Analysis of Texas Public Community College Report.

#### **Operating margin ratio**

		Operating	Margin Ratio	)		
	2019	2020	2021	Change	KPI Threshold	KPI Target
Del Mar College	9.7%	6.0%	7.4%		Meet the state standard for the	Exceed the state

Data Source: THECB Financial Condition Analysis of Texas Public Community College Report.

#### **Primary reserve ratio**

Primary Reserve Ratio								
					KPI	KPI		
	2019	2020	2021	Change	Threshold	Target		
Del Mar College	0.44	0.45	0.50	0.06 pts.	standard for the	Exceed the state standard for the		
Der man Genege	0	0.15	0.50	0.00 pts.	primary reserve ratio (0.14).	primary reserve ratio.		

Data Source: THECB Financial Condition Analysis of Texas Public Community College Report.

#### **Viability ratio**

Viability Ratio									
					KPI	KPI			
	2019	2020	2021	Change	Threshold	Target			
Del Mar College	2.8	3.36	3.95	1.15 pts.	Meet the state standard for the viability ratio (0.42).	Exceed the state standard for the viability ratio.			

Data Source: THECB Financial Condition Analysis of Texas Public Community College Report.

Professional Contract Review

Tammy McDonald, VP of Administration & HR

#### <u>List of Professional Service Contracts Presented to the Board of Regents</u> Updated 06/07/2023

Yellow = expiring in 2023 Blue = date adjustment. Orange = expired. Green=New  RFP/RFQ Contract Provider Name Service Provided Y/N Origination Date Contract Date Y/N OMC Exec Team Contact Board Action	
rovider Name Service Provided Y/N Origination Date Contract Date Y/N DMC Exec Team Contact Board Action	
gal:	Status
aves Doughtery Hearon & Moody Legal No 11/23/2004 Term N/A Yes A. Rivera No Board action found	
Testing the testing of the testing the tes	
ancial:	
eaver Internal Audit Yes 3/1/2021 1 years 4-1 year extensions 8/31/2026 No T. McDonald Approved by Board on Decem	L 00 2020
The state of the s	, 2019
Investment Advisor Yes 3/23/2007 Term N/A Yes R. Garcia	
ells Fargo Bank Depository Yes 9/1/2020 2 years + 1 · 2 years extensions 8/31/2024 No R. Garcia Approved by Board on June 9	
No 10/1/2019 3 years + 3 - 1 year extensions 10/1/2025 No A. Kolahdouz/L. Keas Engaged through Board oppr	oved co-op.
eneral Facilities:	
e Corey, RAS ADA/Accessibility N/A As Needed N/A No T. McDonald/L. White No Board action found	
14 Bond Contracts:	
Geotechnical Investigations/Construction Materials	
ck Engineering Testing Yes 10/15/2015 1/1/2020 1/1/2023 No J. Strybos Approved by Board on Augus	11 2015
	2021
300 days from notice to	
M Commercial Inc. dba Victory Building Team Music Building Renovations Yes 12/8/2021 Project completion proceed No J. Strybos Approved by Board on Novem	ber 9, 2021
550 days from notice to	
E. Beecroft Co., Inc. White Library Renovations Yes 2/14/2022 Project completion proceed No J. Strybos Approved by Board on Decem	ber 14, 2021
Windward Campus Central Plant Phase 1 300 days from notice to	
exas Chiller Systems, LLC Improvements Yes 6/7/2022 Project completion proceed No J. Strybos Approved by Board on April 1	2022
Heritage Campus Building Renovations and Say days from notice to Say days from notice to	, 2022
Windward Campus Emergency Response Training 210 days from notice to	
arshall Company, Ltd. (ERT) Facility Improvements Yes 3/8/2023 Project completion proceed No J. Strybos Approved by February 14, 202	3
016 Bond Contracts:  ensler/Turner Ramirez Architects  South Side Campus Phase 1-A Project  Yes 5/23/2018  Project completion + 1 year 5/31/2024  No J. Strybos  Approved by Board on Februa	
	ny 6 2018 Under warranty period until 05/21/2024
	ry 6, 2018 Under warranty period until 05/31/2024.
then Construction Corp. Processor Corp.  Equity Cids Company Discuss 2 & Decision Did Darkson 2 Wes. 12/12/2020 Decision served in Corp.	Temporary Certificate of Occupancy Issued Date: 04/27/2
	Temporary Certificate of Occupancy Issued Date: 04/27/2
Substantial Completion Date of	Temporary Certificate of Occupancy Issued Date: 04/27/2
Substantial Completion Date of South Side projects no later than	Temporary Certificate of Occupancy Issued Date: 04/27/2
Substantial Completion Date of South Side projects no later than	Temporary Certificate of Occupancy Issued Date: 04/27/2
Substantial Completion Date of South Side projects no later than	Temporary Certificate of Occupancy Issued Date: 04/27/2
Substantial Completion Date of South Side Projects no later than mmand Commissioning LLC. South Side Campus- Commissioning Services No 6/8/2020 12/31/2023 12/31/2023 No J. Strybos N/A	Temporary Certificate of Occupancy Issued Date: 04/27/2
Substantial Completion Date of South Side Projects no later than 12/31/2023 No J. Strybos N/A	Temporary Certificate of Occupancy Issued Date: 04/27/2
Substantial Completion Date of South Side Projects no later than 12/31/2023 No J. Strybos N/A  Q Contracts	Temporary Certificate of Occupancy Issued Date: 04/27/2 and 10/26/2022 (Main Bldg.). Final completion extended.
Substantial Completion Date of South Side Projects no later than 12/31/2023 No 1. Strybos N/A  Q Contracts  Set South Side Campus- Commissioning Services No 6/8/2020 12/31/2023 12/31/2023 No 1. Strybos N/A  2 Years + 3- 1 Year extensions 12/7/2025 No 1. Strybos Approved by Board on Septension Septensions 12/7/2025 No 1. Strybos Approved by Board on Septensions 12/7/2025 No 1. Strybos Approved by Board on Septensions 12/7/2025 No 1. Strybos Approved by Board on Septensions 12/7/2025 No 1. Strybos Approved by Board on Septensions 12/7/2025 No 1. Strybos Approved by Board on Septensions 12/7/2025 No 1. Strybos Approved by Board on Septensions 12/7/2025 No 1. Strybos Approved by Board on Septensions 12/7/2025 No 1. Strybos Approved by Board on Septensions 12/7/2025 No 1. Strybos Approved by Board on Septensions 12/7/2025 No 1. Strybos Approved by Board on Septensions 12/7/2025 No 1. Strybos Approved by Board on Septensions 12/7/2025 No 1. Strybos Approved by Board on Septensions 12/7/2025 No 1. Strybos Approved by Board on Septensions 12/7/2025 No 1. Strybos Approved by Board on Septensions 12/7/2025 No 1. Strybos Approved by Board on Septensions 12/7/2025 No 1. Strybos Approved by Board on Septensions 12/7/2025 No 1. Strybos Approved by Board on Septensions 12/7/2025 No 1. Strybos No 1.	Temporary Certificate of Occupancy Issued Date: 04/27/1 and 10/28/2022 (Main Bldg.). Final completion extended.  ber 8, 2020
Substantial Completion Date of South Side Campus Commissioning Services No 6/8/2020 12/31/2023 No 1. Strybos N/A  Q Contracts teach Solutions, Inc.  Building Envelope and Roofs Y 12/7/2020 2 years + 3-1 year extensions 12/7/2025 N 1. Strybos Approved by Board on Septem San Engineering Civil Engineering Y 12/10/2020 2 years + 3-1 year extensions 12/10/2025 N 1. Strybos Approved by Board on Septem	Temporary Certificate of Occupancy Issued Date: 04/27/2 and 10/26/2022 (Main Bldg.). Final completion extended.  ber 8, 2020 ber 8, 2020 ber 8, 2020
Substantial Completion Date of South Side Projects no later than 12/31/2023 No J. Strybos N/A  Q Contracts  Rech Solutions, Inc.  Building Envelope and Roofs Y 12/7/2020 2 years + 3-1 year extensions 12/7/2025 N J. Strybos Approved by Board on Septem one Raminez Architects  Approved by Board on Septem one Raminez Architects Approved by Board one Raminez Archit	Temporary Certificate of Occupancy Issued Date: 04/27/2 and 10/26/2022 (Main Bldg.). Final completion extended.  ber 8, 2020 ber 8, 2020 ber 8, 2020 ber 8, 2020
Substantial Completion Date of South Side Projects no later than 12/31/2023 No 1. Strybos N/A  Q Contracts Set of South Side Early South Side Campus-Commissioning Services No 6/8/2020 11/31/2023 12/31/2023 No 1. Strybos N/A  Q Contracts Set of South Side Campus-Commissioning Services No 6/8/2020 12/31/2023 No 1. Strybos N/A  Q Contracts Set of South Side Campus-Commissioning Services No 6/8/2020 12/31/2023 No 1. Strybos N/A  Q Contracts Set of South Side Campus-Commissioning Services No 12/1/2020 2 years + 3-1 year extensions 12/7/2025 No 1. Strybos Approved by Board on Septen Septen Set of South Side Campus-Commissioning Services No 1. Strybos Approved by Board on Septen Set of South Side Campus-Commissioning Services No 1. Strybos Approved by Board on Septen Set of South Side Campus-Commissioning Services No 1. Strybos Approved by Board on Septen Set of South Side Campus-Commissioning Services No 1. Strybos Approved by Board on Septen Set of South Side Campus-Commissioning Services No 1. Strybos Approved by Board on Septen Set of South Side Campus-Commissioning Services No 1. Strybos Approved by Board on Septen Set of South Side Programming Services No 1. Strybos Approved by Board on Septen Set of South Side Programming Services No 1. Strybos Approved by Board on Septen Set Of South Side Programming Services No 1. Strybos Approved by Board on Septen Set Of South Side Programming Services No 1. Strybos Approved by Board on Septen Set Of South Side Programming Services No 1. Strybos Approved by Board on Septen Set Of South Set	Temporary Certificate of Occupancy Issued Date: 04/27/1 and 10/26/2022 (Main Bidg.). Final completion extended.  ber 8, 2020 ber 8, 2020 ber 8, 2020
Substantial Completion Date of South Side Projects no later than 12/31/2023 No 1. Strybos N/A    Q Contracts	Temporary Certificate of Occupancy Issued Date: 04/27/2 and 10/26/2022 (Main Bldg.). Final completion extended.  ber 8, 2020
Substantial Completion Date of South Side projects no later than 12/31/2023 No J. Strybos N/A  IQ Controcts  Rech Solutions, Inc.  Building Envelope and Roofs  Y 12/7/2020 2 years + 3-1 year extensions 12/7/2025 N J. Strybos Approved by Board on Septen bean Engineering  Civil Engineering  Civil Engineering  Ordinated Services  Approved by South Side Projects no later than 12/31/2023 No J. Strybos Approved by Board on Septen 12/10/2020 2 years + 3-1 year extensions 12/10/2025 N J. Strybos Approved by Board on Septen 12/10/2020 2 years + 3-1 year extensions 12/10/2025 N J. Strybos Approved by Board on Septen 12/10/2020 2 years + 3-1 year extensions 12/10/2025 N J. Strybos Approved by Board on Septen 12/10/2020 2 years + 3-1 year extensions 12/10/2025 N J. Strybos Approved by Board on Septen 12/10/2020 D J. Strybos Approved by Board on Septen 12/10/2020 D J. Strybos Approved by Board on Septen 12/10/2020 D J. Strybos Approved by Board on Septen 12/10/2020 D J. Strybos Approved by Board on Septen 12/10/2025 N J. Strybos Approved by Board on Septen 12/10/2025 N J. Strybos Approved by Board on Septen 12/10/2020 D J. Strybos Approved by Board on Septen 12/10/2025 N J. Strybos Approved by Board on Septen 12/10/2025 N J. Strybos Approved by Board on Septen 12/10/2025 N J. Strybos Approved by Board on Septen 12/10/2025 N J. Strybos Approved by Board on Septen 12/10/2025 N J. Strybos Approved by Board on Septen 12/10/2025 N J. Strybos Approved by Board on Septen 12/10/2025 N J. Strybos Approved by Board on Septen 12/10/2025 N J. Strybos Approved by Board on Septen 12/10/2025 N J. Strybos Approved by Board on Septen 12/10/2025 N J. Strybos Approved by Board on Septen 12/10/2025 N J. Strybos Approved by Board on Septen 12/10/2025 N J. Strybos Approved by Board on Septen 12/10/2025 N J. Strybos Approved by Board on Septen 12/10/2025 N J. Strybos Approved by Board on Septen 12/10/2025 N J. Strybos Approved by Board on Septen 12/10/2025 N J. Strybos Approved by Board on Septen 12/10/2025 N J. Strybos Approved by Board on Septe	Temporary Certificate of Occupancy Issued Date: 04/27/2 and 10/26/2022 (Main Bldg.). Final completion extended.  ber 8, 2020
Substantial Completion Date of South Side Projects on later than 12/31/2023 No 1. Strybos N/A    Q Contracts	Temporary Certificate of Occupancy Issued Date: 04/27/1 and 10/26/2022 (Main Bldg.). Final completion extended.  ber 8, 2020
Substantial Completion Date of South Side projects no later than 12/31/2023 No 1. Strybos N/A    Variable   Va	Temporary Certificate of Occupancy Issued Date: 04/27/2 and 10/26/2022 (Main Bldg.). Final completion extended.  ber 8, 2020
South Side Campus-Commissioning LLC.  South Side Campus-Commissioning Services No 5/8/2020 11/31/2023 12/31/2023 No 1. Strybos N/A  12/31/2025 N 1. Strybos Approved by Board on Septen S	Temporary Certificate of Occupancy Issued Date: 04/27/1 and 10/26/2022 (Main Bidg.). Final completion extended.  ber 8, 2020
Substantial Completion Date of South Side Projects no later than 12/31/2023 No 1. Strybos N/A    Insert Strybos   N/A	Temporary Certificate of Occupancy Issued Date: 04/27/1 and 10/26/2022 (Main Bidg.). Final completion extended.  ber 8, 2020
Substantial Completion Date of South Side projects no later than 12/31/2023 No 1. Strybos N/A  ### Approved by Board on Septem Clifty Programming and Consulting Space Programming, Demographic Studies Y 12/17/2020 2 years + 3-1 year extensions 12/17/2025 N 1. Strybos Approved by Board on Septem Clifty Programming and Consulting Space Programming, Demographic Studies Y 12/17/2020 2 years + 3-1 year extensions 12/17/2025 N 1. Strybos Approved by Board on Septem Clifty Programming and Consulting Space Programming, Demographic Studies Y 12/17/2020 2 years + 3-1 year extensions 12/17/2025 N 1. Strybos Approved by Board on Septem Clifty Programming and Consulting Space Programming, Demographic Studies Y 12/17/2020 2 years + 3-1 year extensions 12/17/2025 N 1. Strybos Approved by Board on Septem N, LLC Architectural and Engineering Services Y 12/18/2020 2 years + 3-1 year extensions 12/18/2025 N 1. Strybos Approved by Board on Septem N, LLC Architectural and Engineering Services Y 12/18/2020 2 years + 3-1 year extensions 12/18/2025 N 1. Strybos Approved by Board on Septem N, LLC Architectural and Engineering Services Y 12/18/2020 2 years + 3-1 year extensions 12/18/2025 N 1. Strybos Approved by Board on Septem Nuger Architectural and Engineering Services Y 12/18/2020 2 years + 3-1 year extensions 12/18/2025 N 1. Strybos Approved by Board on Septem Nuger Architectural and Engineering Services Y 12/18/2020 2 years + 3-1 year extensions 12/18/2025 N 1. Strybos Approved by Board on Septem Near Associates Architects, Inc. Architectural and Engineering Services Y 12/19/2020 2 years + 3-1 year extensions 12/19/2025 N 1. Strybos Approved by Board on Septem Near Associates Architects, Inc. Architectural and Engineering Services Y 12/19/2020 2 years + 3-1 year extensions 12/19/2025 N 1. Strybos Approved by Board on Septem Near Associates Architects, Inc. Architectural and Engineering Services Y 12/19/2020 2 years + 3-1 year extensions 12/19/2025 N 1. Strybos Approved by Board on Septem Near Associates Architects, Inc. Architectu	Temporary Certificate of Occupancy Issued Date: 04/27/; and 10/26/2022 (Main Bidg.). Final completion extended  ber 8, 2020
South Side Campus-Commissioning LIC.  South Side Campus-Commissioning Services  No 6/8/2020  12/31/2023  No 1. Strybos  Approved by Board on Septem Services  Y 12/10/2020  2 years + 3-1 year extensions  12/10/2025  N 1. Strybos  Approved by Board on Septem Services  Y 12/10/2020  2 years + 3-1 year extensions  12/10/2025  N 1. Strybos  Approved by Board on Septem Services  Y 12/10/2020  2 years + 3-1 year extensions  12/10/2025  N 1. Strybos  Approved by Board on Septem Services  Y 12/10/2020  2 years + 3-1 year extensions  12/10/2025  N 1. Strybos  Approved by Board on Septem Services  Y 12/10/2020  2 years + 3-1 year extensions  12/10/2025  N 1. Strybos  Approved by Board on Septem Services  Y 12/10/2020  2 years + 3-1 year extensions  12/10/2025  N 1. Strybos  Approved by Board on Septem Services  Y 12/10/2020  2 years + 3-1 year extensions  12/10/2025  N 1. Strybos  Approved by Board on Septem Services  Y 12/10/2020  2 years + 3-1 year extensions  12/10/2025  N 1. Strybos  Approved by Board on Septem Services  Y 12/10/2020  2 years + 3-1 year extensions  12/10/2025  N 1. Strybos  Approved by Board on Septem Services  Y 12/10/2020  2 years + 3-1 year extensions  12/10/2025  N 1. Strybos  Approved by Board on Septem Services  Y 12/10/2020  2 years + 3-1 year extensions  12/10/2025  N 1. Strybos  Approved by Board on Septem Services  Y 12/10/2020  2 years + 3-1 year extensions  12/10/2025  N 1. Strybos  Approved by Board on Septem Services  Y 12/10/2020  2 years + 3-1 year extensions  12/10/2025  N 1. Strybos  Approved by Board on Septem Services  Y 12/10/2020  2 years + 3-1 year extensions  12/10/2025  N 1. Strybos  Approved by Board on Septem Septem Services  Y 12/10/2020  2 years + 3-1 year extensions  12/10/2025  N 1. Strybos  Approved by Board on Septem Septem Services  Y 12/10/2020  2 years + 3-1 year extensions  12/10/2025  N 1. Strybos  Approved by Board on Septem Septem Services  Y 12/10/2020  2 years + 3-1 year extensions  12/10/2025  N 1. Strybos  Approved by Board on Septem Septem Services  Y 12/10	Temporary Certificate of Occupancy Issued Date: 04/27/2 and 10/26/2022 (Main Bldg.). Final completion extended ber 8, 2020 ber
South Side Campus- Commissioning LLC.  South Side Campus- Commissioning Services  No 6/8/2020  12/31/2023  No 1. Strybos  Approved by Board on Septem the Residency Services of September 1/2/11/2020  2 years + 3-1 year extensions  12/7/2025  No 1. Strybos  Approved by Board on Septem 1/2/11/2020  2 years + 3-1 year extensions  1/2/11/2025  No 1. Strybos  Approved by Board on Septem 1/2/11/2020  2 years + 3-1 year extensions  1/2/11/2025  No 1. Strybos  Approved by Board on Septem 1/2/11/2025  No 1. Strybos  Approved by Board on Septem 1/2/11/2020  2 years + 3-1 year extensions  1/2/11/2025  No 1. Strybos  Approved by Board on Septem 1/2/11/2025  No 1. Strybos  Approved by Board on Septem 1/2/11/2025  No 1. Strybos  Approved by Board on Septem 1/2/11/2025  No 1. Strybos  Approved by Board on Septem 1/2/11/2025  No 1. Strybos  Approved by Board on Septem 1/2/11/2025  No 1. Strybos  Approved by Board on Septem 1/2/11	Temporary Certificate of Occupancy Issued Date: 04/27/1 and 10/26/2022 (Main Bidg.). Final completion extended.  ber 8, 2020
Substantial Completion Date of South Side Projects no later than 12/31/2023 No 1. Strybos N/A  INC Contracts  The Contracts of South Side Campus-Commissioning Services No 6/8/2020 2 years + 3-1 year extensions 12/7/2025 No 1. Strybos Approved by Board on Septem Properties of South Side Projects no later than 12/31/2023 No 1. Strybos Approved by Board on Septem Properties of South Side Projects no later than 12/31/2023 No 1. Strybos Approved by Board on Septem Properties of South Side Projects no later than 12/31/2025 No 1. Strybos Approved by Board on Septem Properties of South Side Projects no later than 12/7/2025 No 1. Strybos Approved by Board on Septem Properties of South Side Projects no later than 12/7/2025 No 1. Strybos Approved by Board on Septem Properties of South Side Projects no later than 12/7/2025 No 1. Strybos Approved by Board on Septem Properties of South Side Projects no later than 12/7/2025 No 1. Strybos Approved by Board on Septem Properties of South Side Projects no later than 12/7/2025 No 1. Strybos Approved by Board on Septem Properties of South Side Projects no later than 12/7/2025 No 1. Strybos Approved by Board on Septem Properties of South Side Projects no later than 12/7/2025 No 1. Strybos Approved by Board on Septem Properties of South Side Projects no later than 12/7/2025 No 1. Strybos Approved by Board on Septem Properties of South Side Projects no later than 12/7/2025 No 1. Strybos Approved by Board on Septem Properties of South Side Projects no later than 12/7/2025 No 1. Strybos Approved by Board on Septem Properties of South Side Projects no later than 12/7/2025 No 1. Strybos Approved by Board on Septem Properties of South Side Projects no later than 12/7/2025 No 1. Strybos Approved by Board on Septem Properties of South Side Projects no later than 12/7/2025 No 1. Strybos Approved by Board on Septem Properties of South Side Projects no later than 12/7/2025 No 1. Strybos Approved by Board on Septem Properties of South Side Projects no later than 12/7/2025 No 1. Strybos Approved	Temporary Certificate of Occupancy Issued Date: 04/27/2 and 10/25/2022 (Main Bidg.). Final completion extended.  ber 8, 2020
South Side Campus- Commissioning Services No 6/8/2020 Substantial Completion Date of South Side projects no later than 12/31/2023 No 1. Strybos N/A    Contracts	Temporary Certificate of Occupancy Issued Date: 04/27/2 and 10/26/2022 (Main Bidg.). Final completion extended.  ber 8, 2020
Substantial Completion Date of South Side Projects no later than 12/31/2023 No J. Strybos N/A    Contracts   Substantial Completion Date of South Side Projects no later than 12/31/2023 No J. Strybos N/A    Contracts   Substantial Completion Date of South Side Projects no later than 12/31/2023 No J. Strybos N/A    Contracts   Substantial Completion Date of South Side Projects no later than 12/31/2023 No J. Strybos N/A    Contracts   Substantial Completion Date of South Side Projects no later than 12/31/2023 No J. Strybos N/A    Contracts   Substantial Completion Date of South Side Projects no later than 12/31/2023 No J. Strybos N/A    Contracts   Substantial Completion Date of South Side Projects no later than 12/31/2025 No J. Strybos N/A    Contracts   Substantial Completion Date of South Side Projects no later than 12/31/2025 No J. Strybos N/A    Contracts   Substantial Completion Date of South Side Projects no later than 12/31/2025 No J. Strybos N/A    Contracts   Substantial Completion Date of South Side Projects no later than 12/31/2025 No J. Strybos N/A    Contracts   Substantial Completion Date of South Side Projects no later than 12/31/2025 No J. Strybos N/A    Contracts   Substantial Completion Date of South Side Projects N/A    Contracts   Substantial Completion Date of South Side Projects N/A    Contracts   Substantial Completion Date of South Side Projects N/A    Contracts   Substantial Completion Date of South Side Projects N/A    Contracts   Substantial Completion Date of Substantial Completion Date of South Side Projects N/A    Contracts   Substantial Completion Date of Substantial Completing N/A    Contracts   Substantial Completing Substantial Completing N/A    Contracts   Substantial Completing Substantial Completing N/A    Contracts   Substantial	Temporary Certificate of Occupancy Issued Date: 04/27/2 and 10/26/2022 (Main Bidg.). Final completion extended.  ber 8, 2020
Substantial Completion Date of South Side Campus- Commissioning Services No 6/8/2020 12/31/2023 12/31/2023 No 1. Strybos N/A    Variable   Vari	Temporary Certificate of Occupancy Issued Date: 04/27/2 and 10/26/2022 (Main Bidg.). Final completion extended.  ber 8, 2020
Substantial Completion Date of South Side Campus- Commissioning Services No 6/8/2020 12/31/2023 12/31/2023 No 1. Strybos N/A    Variable   Vari	Temporary Certificate of Occupancy Issued Date: 04/27/1 and 10/26/2022 (Main Bidg.). Final completion extended.  ber 8, 2020
South Side Campus-Commissioning ELC:  South Side Campus-Commissioning Services  No 6/8/2020  12/31/2023  12/31/2023  No I. Strybos  Approved by Board on Septem from the Solutions, Inc.  Building Envelope and Roofs  Y 12/7/2020  2 years + 3-1 year extensions  12/7/2025  N I. Strybos  Approved by Board on Septem from Septem from Septem from Septem from Septem from From From From From From From From F	Temporary Certificate of Occupancy Issued Date: 04/27/1 and 10/26/2022 (Main Bidg.). Final completion extended.  ber 8, 2020
South Side Campus-Commissioning ELC  South Side Campus-Commissioning Services  No 6/8/2020  12/31/2023  12/31/2023  12/31/2023  12/31/2023  No J. Strybos  Approved by Board on Septen  than Engineering  Civil Engineering  Civil Engineering  Civil Engineering  Architectural and Engineering Services  Y 12/10/2000  Y 2 years + 3 - 1 year extensions  12/10/2005  No J. Strybos  Approved by Board on Septen  2/10/2005  No J. Strybos  Approved by Board on Septen  1/10/2005  No J. Strybos  Approved by Board on	Temporary Certificate of Occupancy Issued Date: 04/27/7.  2019  Temporary Certificate of Occupancy Issued Date: 04/27/7.  and 10/26/2022 (Main Bldg.). Final completion extended  ber 8, 2020
South Side Campus- Commissioning Services  No 6/8/2020 12/31/2023  No 1. Strybos N/A    No   No   No   No   No   No   No   N	Temporary Certificate of Occupancy Issued Date: 04/27/. and 10/26/2022 (Main Bldg.). Final completion extended  ber 8, 2020
South Side Campus- Commissioning ELC.  South Side Campus- Commissioning Services  No 6/8/2020 12/31/2023  No 1. Strybos No 1. St	Temporary Certificate of Occupancy Issued Date: 04/27/7 and 10/26/2022 (Main Bldg.). Final completion extended.  ber 8, 2020
South Side Campus- Commissioning ELC.  South Side Campus- Commissioning Services No 6/8/2020 12/31/2023 12/31/2023 No 1. Strybos No 1. Strybos N/A  ### Approved by Board on Septem Services No 12/7/2020 2 years + 3-1 year extensions 12/7/2025 No 1. Strybos Approved by Board on Septem Services No 1. Strybos Approved by Board on Septem Services No 1. Strybos Approved by Board on Septem Services No 1. Strybos Approved by Board on Septem Services No 1. Strybos Approved by Board on Septem Services No 1. Strybos Approved by Board on Septem Services No 1. Strybos Approved by Board on Septem Services No 1. Strybos Approved by Board on Septem Services No 1. Strybos Approved by Board on Septem Services No 1. Strybos Approved by Board on Septem Services No 1. Strybos Approved by Board on Septem Services No 1. Strybos Approved by Board on Septem Services No 1. Strybos Approved by Board on Septem Services No 1. Strybos Approved by Board on Septem No 1. S	Temporary Certificate of Occupancy Issued Date: 04/27/. and 10/26/2022 (Main Bldg.). Final completion extended  ber 8, 2020
South Side Campus- Commissioning ELC.  South Side Campus- Commissioning Services  No 6/8/2020 12/31/2023  No 1. Strybos N/A    V 12/7/2020	Temporary Certificate of Occupancy Issued Date: 04/27/7. and 10/26/2022 (Main Bldg.). Final completion extended  ber 8, 2020
South Side Campus- Commissioning LLC.  South Side Campus- Commissioning Services No 5/8/2000 12/31/2023 No L Strybos N/A  INCONTROLS  Building Envelope and Roofs Y 12/1/2000 2 years + 3-1 year extensions 12/1/2005 N 1. Strybos Approved by Roord on September Research Control of the Control o	Temporary Certificate of Occupancy Issued Date: 04/27/7 and 10/26/2022 (Main Bldg.). Final completion extended.  ber 8, 2020
South Side Campus- Commissioning ELC  South Side Campus- Commissioning Services  No 6/8/2000  12/31/2023  12/31/2023  No 1. Strybos N/A  1. Strybos Approved by Board on Septem International Services Se	Temporary Certificate of Occupancy Issued Date: 04/27/7 and 10/26/2022 (Main Bidg.). Final completion extended.  ber 8, 2020
Substantial Completion Date of South Side Campus- Commissioning Services  No 6/8/2020 12/31/2023  No I. Strybos N/A  W. Contracts  Mich Solutions, Inc.  Building Envelope and Roofs  Y 12/7/2020 2 years + 3-1 year extensions 12/31/2025  N 1. Strybos Approved by Board on Senter Cambridge	Temporary Certificate of Occupancy Issued Date: 04/27/2 and 10/25/2022 (Main Bidg.). Final completion extended.  ber 8, 2020
South Side Campus- Commissioning LLC  South Side Campus- Commissioning Services No 6/8/2020  12/31/2023  No 1. Strybos N/A  12/31/2023  No 1. Strybos N/A  1. Strybos Approved by Board on Septem Cambridge Campus C	Temporary Certificate of Occupancy Issued Date: 04/27/7 and 10/25/2022 (Main Bldg.). Final completion extended.  ber 8, 2020

## PENDING BUSINESS

Item	Date	Request	Due	Status
1		2019-2024 Strategic Plan Update	June	June Agenda
2		2024-2029 Strategic Planning Process Update	June	June Agenda
3		Professional Contract Review by Board of Regents	June	June Agenda
4		Internal Audit Report to the Board	July	
5		Quarterly Financial Report	August	
6		Quarterly Investment Report	August	
7		THECB Strategic Plan	Aug/Sept	
8		2024-2029 Strategic Planning Process Update	October	
9		Clery Act	October	
10		Internal Audit Annual Report to the Board	October	
11		CEO Annual Report to the Board – Title IX/SB212	October	
12		Tax Abatement Yearly Review	November	
13		Foundation Yearly Update	December	
14	_	Preview of Student Charges	December	
15		Student Charges	February	
16		2024-2029 Strategic Planning Process Update	February	
17		Annual Ethics Update	February	
18		Report on Tax Collections	March	
19		Strategic Enrollment Management (SEM)	May	
20		Tuition and Fee Schedules for CE Programs	Мау	

# Consent Agenda Item 1

## MINUTES OF THE CALLED MEETING (BOARD RETREAT) OF THE BOARD OF REGENTS OF THE DEL MAR COLLEGE DISTRICT

#### April 27, 2023

The Called Meeting (Board Retreat) of the Board of Regents of the Del Mar College District convened at the Corpus Christi Yacht Club, 98 Cooper's Alley, Corpus Christi, Texas at 6:40 p.m. on Thursday, April 27, 2023, with the following present:

#### From the Board:

Ms. Carol Scott, Dr. Nicholas Adame, Ms. Libby Averyt, Dr. Anantha Babbili, Mr. Carl Crull, Mr. Rudy Garza, Jr., Mr. Bill Kelly, Mr. David Loeb, and Dr. Laurie Turner.

#### From the College:

Dr. Mark Escamilla, President and CEO; Ms. Lenora Keas, Executive Vice President and COO; Augustin Rivera, Jr., General Counsel; and Ms. Delia Perez, Director of CEO Office and Board Relations.

#### Others:

Dr. Martha Ellis, Retreat Facilitator

#### CALL TO ORDER/QUORUM CALL/ROLL CALL

**GENERAL PUBLIC COMMENTS** – Although the meeting was open to the public, no one appeared for public comment.

#### **BOARD RETREAT AND SELF-EVALUATION:**

The Board had a working dinner with Dr. Ellis. Dr. Ellis provided an overview of the Retreat agenda and objectives and individual Regents shared their motivation to serve and their vision for the future of the College.

**RECESSED**: The meeting was recessed at 9:00 p.m.

MINUTES REVIEWED BY GC: /s/ARjr

## MINUTES OF THE CALLED MEETING (BOARD RETREAT) OF THE BOARD OF REGENTS OF THE DEL MAR COLLEGE DISTRICT

#### April 28, 2023

The Called Meeting (Board Retreat) of the Board of Regents of the Del Mar College District reconvened at the Center for Economic Development, 3209 S. Staples, Room 106, Corpus Christi, Texas at 9:00 a.m. on Friday, April 28, 2023, with the following present:

#### From the Board:

Ms. Carol Scott, Dr. Nicholas Adame, Ms. Libby Averyt, Dr. Anantha Babbili, Mr. Carl Crull, Mr. Rudy Garza, Jr., Mr. Bill Kelly, and Mr. David Loeb.

#### From the College:

Dr. Mark Escamilla, President and CEO; Mr. Raul Garcia, Vice President and CFO; Ms. Lenora Keas, Executive Vice President and COO; Dr. Jonda Halcomb, Vice President and Chief Academic Officer; Ms. Tammy McDonald, Vice President of Administration and Human Resources; Ms. Patricia Benavides-Dominguez, Vice President for Student Affairs; Ms. Cheryl Sanders, Associate Vice President for Student Affairs; Mr. Augustin Rivera, Jr., General Counsel; Mr. John Strybos, Vice President and Chief Physical Facilities Officer; Ms. Mary McQueen, Vice President of Advancement and Government Relations; Ms. Delia Perez, Director of CEO Office and Board Relations, and other staff and faculty.

#### Others:

Dr. Martha Ellis, Retreat Facilitator

#### CALL TO ORDER/QUORUM CALL

Chair Scott called the meeting to order with a quorum present. She requested a moment of slice followed by the Pledge of Allegiance and Del Mar College Vision Statement.

#### GENERAL PUBLIC COMMENTS:

There were no public comments made at this meeting.

#### **BOARD RETREAT AND SELF-EVALUATION:**

Chair Scott introduced Dr. Martha Ellis as the facilitator who would be leading the Board of Regents retreat.

Dr. Ellis began by explaining that the retreat was designed to enhance the working relationship of the Board and to review and focus on identified areas to ensure the Board's continued effectiveness.

Dr. Ellis' presentation included discussions of Goals 1, 2, 3 and 5 with the Regents as follows:

- 1. Discussion of purpose driven governance.
  (Goal 5: Workforce Development, Community Partnerships and Advocacy and Goal 3: Academic Preparedness and Student Learning)
- 2. Discussion regarding national trends of community colleges. (Goal 2: Recruitment and Persistence)
- 3. Discussion related to preparing for the strategic plan. (Goal 1: Completion)

The Board Chair announced that the Board was going into Closed Session at 10:12 a.m. as follows:

#### 4. CLOSED SESSION pursuant to:

- A. TEX. GOV'T CODE § 551.074(a)(l): (Personnel Matters), regarding the employment, evaluation, reassignment, duties, discipline, or dismissal of a public officer or employee; including, Board Self-Evaluation and Regent Duties; and,
- B. TEX. GOV'T CODE § 551.071: (Consultation with legal counsel), regarding pending or contemplated litigation, or a settlement offer, with possible discussion and action in open session; and the seeking of legal advice from counsel on pending legal or contemplated matters or claims, with possible discussion and action in open session.

The Board reconvened in Open Session at 11:45 a.m. There was no action taken.

In closing, Dr. Ellis asked for final thoughts from the Board of Regents. Chair Scott thanked Dr. Ellis for her leadership during the Board Retreat.

ADJOURNMENT: The meeting was adjourned at 12:47 p.m.

MINUTES REVIEWED BY GC: /s/ARjr

# Consent Agenda Item 2



To: Mark Escamilla, Ph.D. President of the College

Via: Raul Garcia, CPA, MBA, Vice President and CFO

Catherine West, Ed.D., CPA, Director of Accounting and Budget Officer

Date: June 7, 2023

From:

Subject: Monthly Investment Activity

There were no investment purchases in the month of May, 2023.

The College has the following investments in accordance with the College's investment policy:

Source	Amount	Interest	Yield
Wells Fargo Stage Coach Sweep	\$ 1,598,683.50	\$ 7,666.00	4.96%
Logic Investment Pool	21,983,064.49	119,821.49	5.19%
		\$ 127,487.49	

# Consent Agenda Item 3

# DEL MAR COLLEGE INCOME/EXPENSE STATEMENT CURRENT OPERATING FUNDS For the Eight Months Ended April 2023

	FY 2023				FY 2022				
$\circ$	BUDGET		INC/EXP	% Spent YTD		BUDGET		INC/EXP	% Spent YTD
77									
REVENUES:									
STATE FUNDING									
BASE APPROPRIATION	\$ 17,359,104	\$	10,762,646	62%	\$	17,359,105	\$	10,762,647	62%
INSURANCE CONTRIBUTION	4,281,371		2,854,247	67%		4,263,497		2,842,331	67%
RETIREMENT CONTRIBUTION  TOTAL STATE FUNDING	1,871,176		1,247,451	67%	_	1,564,963		1,043,309	67%
TOTAL STATE FUNDING	\$ 23,511,651	\$	14,864,344	63%	\$	23,187,565	<b>\$</b>	14,648,287	63%
OTHER REVENUES									
TUITION & FEES	\$ 24,375,830	\$	18,352,059	75%	\$	25,962,825	\$	18,540,375	71%
PROPERTY TAXES	65,556,443		63,179,437	96%		60,390,356		58,904,053	98%
INVESTMENT INCOME	730,000		878,663	120%		760,000		99,481	13%
MISCELLANEOUS TOTAL OTHER REVENUES	532,144	•	433,488	81%	_	623,413	_	324,610	52%
TOTAL OTHER REVENUES	\$ 91,194,417	\$	82,843,646	91%		87,736,594	\$	77,868,519	89%
EXPENDITURES:									
SALARIES & BENEFITS FACULTY SALARIES	\$ 33,467,687	\$	21,419,830	64%	\$	24 974 576	c	24 274 702	C10/
EXEMPT SALARIES	17,378,672	Φ	10,974,804	63%	Ф	34,874,576 16,486,947	Ф	21,274,702 10,323,640	61% 63%
NON EXEMPT SALARIES	13,924,481		7,531,699	54%		12,011,408		6,899,183	57%
BENEFITS	20,629,511		12,852,960	62%		20,279,228		12,375,053	61%
TOTAL SALARIES & BENEFITS	\$ 85,400,351	\$	52,779,293	62%	\$	83,652,159	\$	50,872,577	61%
NON-SALARY			, ,		,	, , , , , , , , , , , , , , , , , , , ,	•	,,	
CONTRACT INSTRUCTION	\$ 151,600	\$	101,067	67%	\$	151,600	æ	101,067	67%
SUPPLIES, POSTAGE, DUPLCOPIER RENTAL	3,443,888	φ	1,757,880	51%	Φ	3,110,202	Φ	1,610,056	52%
MAINTENANCE & REPAIRS	1,595,040		1,081,405	68%		1,554,478		981,263	63%
EQUIPMENT	1,074,025		261,284	24%		780,753		776,318	99%
STUDENT RECRUITING AND MARKETING	1,060,908		504,581	48%		1,030,908		454,674	44%
AUDIT & LEGAL, TAX APPRAISAL, COLL. FEES	1,626,295		901,100	55%		1,612,210		807,998	50%
CONSULTANTS & CONTRACT LABOR	3,276,496		1,827,940	56%		2,970,704		1,605,080	54%
ACCREDITATION	75,047		22,172	30%		80,047		40,787	51%
SPECIAL POP. INTERPRETOR	114,397		100,585	88%		114,397		41,891	37%
COMP. SOFTWARE, HARDWARE, LICENSE & SERV.	2,694,283		1,439,877	53%		2,577,607		1,181,209	46%
TRAVEL & PROFESSIONAL DEVELOPMENT	536,923		282,478	53%		486,036		225,553	46%
ELECTION	190,000		<b>7</b> ,953	0%		-		_	0%
SECURITY	1,515,000		941,127	62%		1,058,300		925,868	87%
RECRUITMENT	32,000		6,719	21%		32,000		16,471	51%
FOOD BEVERAGE	89,301		46,044	52%		87,133		22,385	26%
LIBRARY	269,476		79,045	29%		269,476		106,678	40%
BAD DEBT MEMBERSHIP & DUES	151,707		101,138	67%		250,000		166,667	67%
MEMBERSHIP & DUES/INDIRECT ADVOCACY	242,044 8,926		139,216	58% 0%		228,903		123,027	54% 0%
UTILITIES & TELEPHONE	2,825,447		1,883,632	67%		8,926 3,354,392		- 2,236,261	67%
INSURANCE	3,724,250		2,482,833	67%		2,705,000		1,803,334	67%
BANK & COLLECTION FEES	192,800		71,619	37%		192,800		105,814	55%
CAMPUS POLICE	302,858		13,092	4%		513,000		46,227	9%
TUITION BOND TRANSFERS OUT	1,955,500		1,303,667	67%		1,951,000		1,300,667	67%
MISCELLANEOUS	436,915		228,640	52%		488,265		183,163	38%
TOTAL NON-SALARY	\$ 27,585,126	\$	15,585,094	56%	\$	25,608,137	\$	14,862,456	58%
CONTINGENCY	\$ 1,720,591		-	0%	\$	1,663,863		-	0%
TOTAL CONTINGENCY	\$ 1,720,591	\$	-	0%	\$	1,663,863	\$	-	0%
TOTAL EVENENTURES			00.004.555			, ,		A= ======	
TOTAL EXPENDITURES	\$114,706,068	\$	68,364,388	60%		110,924,159	\$	65,735,034	59%
NET INCOME FROM OPERATIONS		\$	29,343,603				\$	26,781,772	
CURRENT NET FUNDS AVAILABLE FOR OPERATIONS		\$	29,343,603				\$	26,781,772	

# DEL MAR COLLEGE BALANCE SHEET CURRENT OPERATING FUNDS As of April 30, 2023

		FY2023		FY2022	Change	
99						
ASSETS: //	•	0.440.004	•	0.000.050	٥	404.000
CASH INVESTMENTS	\$	6,442,064 70,862,706	\$	6,308,056 69,388,620	\$	134,008 1,474,086
PREPAID EXPENSE		70,802,700		5,629		(5,629)
ACCOUNTS RECEIVABLE				0,020		(0,023)
ACCRUED INTEREST		71,984		39,421		32,563
STUDENT & OTHER RECEIVABLES		5,276,794		4,936,701		340,093
PROPERTY TAX RECEIVABLE		1,456,865		1,343,802		113,063
DEFERRED OUTFLOWS PENSION & OPEB		7,656,792		9,865,098		(2,208,306)
TOTAL ASSETS	\$	91,767,205	\$	91,887,327	\$	(120,122)
LIABILITIES:						
ACCOUNTS PAYABLE:						
ACCOUNTS PAYABLE	\$	1,176,383	\$	1,335,898	\$	(159,515)
SALARIES & BENEFITS PAYABLE		-		-		-
ESTIMATED SICK LEAVE & VAC. PAYABLE		7,928,690		7,824,700		103,990
NET PENSION AND OPEB LIABILITY		77,505,362		83,266,173		(5,760,811)
DEFERRED INCOME:						
DEFERRED TUITION		4,061,878		4,199,004		(137,126)
DEFERRED INFLOWS RELATED TO PENSION & OPEB		17,674,078		19,133,666		(1,459,588)
DEFERRED INCOME-HEERF		16,531		339,127		(322,596)
REVENUE BOND PAYABLE		1,055,91 <b>7</b>		1,018,167		37,750
TOTAL LIABILITIES	\$	109,418,839	\$	117,116,735	\$	(7,697,896)
FUND BALANCE:						
UNRESTRICTED FUND BALANCE FROM OPERATIONS	\$	31,927,410	\$	31,923,559	\$	3,851
RISK RESERVE		8,600,000		8,600,000		· -
REDUCTION RELATED TO NET PENSION & OPEB FUND BALANC	E	(87,522,648)		(92,534,741)		5,012,093
CURRENT YEAR INCOME IN EXCESS OF EXPENSE		29,343,604		26,781,774		2,561,830
TOTAL FUND BALANCE	\$	(17,651,634)	\$	(25,229,408)	\$	7,577,774
TOTAL LIABILITIES AND FUND BALANCES	-\$	91,767,205	\$	91,887,327	\$	(120,122)
		,,	<del></del>	,,		, , <del> /</del>

## **Financial Record System**

## Bank 41 Colleague

Check	Date	Payee	Amount	Description
77197	4/4/2023	A & C Fire Equipment Company I	\$ 2,770.00	Contract Labor
77198	4/4/2023	Ace Mart Restaurant Supply	165.00	Office Supplies
77199	4/4/2023	American Dental Association	4,200.00	Accreditation Expense
77200	4/4/2023	AT & T	39.24	Telephone
77201	4/4/2023	Barbizon Light of the Rockies	1,385.00	Supplies - Other
77202	4/4/2023	Bickerstaff Heath Delgado	310.80	Legal Fees
77203	4/4/2023	CommonLook	280.00	Advertising
77204	4/4/2023	Corpus Christi Gasket &	599.08	Supplies - Other
77205	4/4/2023	Cummins Southern Plains	51.04	Supplies - Diesel
77206	4/4/2023	DEX Imaging LLC	10.20	Copier Rental
77207	4/4/2023	Vernon R. Diggs	720.00	Childcare
77208	4/4/2023	E B Creager Tire & Battery	266.90	Supplies - Diesel
77209	4/4/2023	Gannett Publishing Services LI	1,008.00	Funds Held for Others
77210	4/4/2023	Gobi Library Solutions from EB	923.74	Library Books
77211	4/4/2023	HEB Grocery Company	359.80	Instructional Supplies
77212	4/4/2023	Home Depot	146.26	Instructional Supplies
77213	4/4/2023	Hub City Overhead Door	155.00	SC NC Building Structure
77214	4/4/2023	Jones & Bartlett Learning, LLC	2,995.00	Software Desk Lic Fees
77215	4/4/2023	Lawrence Greenwood	258.00	Instructional Supplies
77216	4/4/2023	Netsync Network Solutions	88.78	< 5,000 Computer Not Cap INVT
77217	4/4/2023	New Song Child Care	360.00	Childcare
77218	4/4/2023	Northern Safety Company Inc	631.50	Supplies - Other
77219	4/4/2023	Nueces County WCID #3	55.82	Water
77221	4/4/2023	Oslin Nation Co	1,811.88	HVAC
77222	4/4/2023	Patterson Dental Company	1,085.41	Instructional Supplies
77223	4/4/2023	Republic Services Inc	3,087.48	Disposal Trash
77224	4/4/2023	Scenario Learning, Llc	17,540.00	Software Desk Lic Fees
77225	4/4/2023	T-Mobile USA Inc	6,917.72	Telephone
77226	4/4/2023	Third Coast Distributing	47.84	Instructional Supplies
77227	4/4/2023	Trinity by the Sea Episcopal C	360.00	Childcare
77228	4/4/2023	UniFirst	9.01	Uniforms
77229	4/4/2023	Ludivina A. Vela	360.00	Childcare
77230	4/4/2023	VTX Communications LLC	304.00	Telephone
77231	4/4/2023	VWR International LLC	444.48	Instructional Supplies
77232	4/6/2023	B. E. Beecroft Company, Inc	1,086,245.20	Contractors
77233	4/6/2023	Robbie Barber	3,000.00	Supplies - Other
77234	4/6/2023	Bridges Transitions Co	2,000.00	Software Desk Lic Fees
77235	4/6/2023		15.00	A/R - Students
77236	4/6/2023	Coastal Welding Supply Inc	3,195.54	Instructional Supplies
77237	4/6/2023	Daikin Applied	595.00	HVAC
77238		Education Service Ctr, Region	650.00	Maint Agree-Software
77239	4/6/2023	Fulton Coastcon a Joint Ventur	299,250.00	Contractors
77240	4/6/2023	Sandra B. Garcia	102.86	Travel
77241	4/6/2023	Grimco, Inc	355.60	Supplies - Other
77242			7.00	A/R - Students
77243	4/6/2023	Gulf Coast Mailing Services LL	370.00	Production, Publications & Prom
77244	4/6/2023	Gulf Coast Nut &	144.75	Repairs & Maintenance
77245	4/6/2023	Hose of South Texas	27.31	Supplies - Other

## **Financial Record System**

## Bank 41 Colleague

heck	Date	Payee	Amount	Description
77246	4/6/2023	Interstate Batteries of	7.10	Instructional Supplies
77247	4/6/2023	Scott Krall	400.00	Contract Labor
77248	4/6/2023	Lawrence Greenwood	235.00	Instructional Supplies
77249	4/6/2023	McKesson Medical-5urgical Gove	2,399.20	Instructional Supplies
77250	4/6/2023	Momentum Rental and Sales	6,200.00	3rd Party Expense
77251	4/6/2023	Move It Storage - Ayers Street	585.00	Rent Expense
77252		Patterson Dental Company	2,230.38	Instructional Supplies
77253		Pitney Bowes Inc		Postage
77254		Republic Services Inc		Supplies - Other
77255	4/6/2023	Ricoh USA Inc	28.44	Copier Rental
77256		Sam's Club		Funds Held for Others
77257		Thomson Reuters- West	2,104.69	Software Desk Lic Fees
77258		Time Warner Cable	·	Telephone
77259		Time Warner Cable		Telephone
77260		U.S. Bank Voyager Fleet System	10,685.87	•
77261				Supplies - Other
77262		US Foods Inc		Instructional Supplies
77263		Xerox Business Solutions South		AP Copier Leasing
77264		Merck Business Betations Boutin		A/R - Students
77265		Annuity Investment		A/P - TSA
77266		Fiduciary Trust Company of New		A/P - TSA
77267		Financial Management Services		A/P - IRS Levy
77268		Tinancial Management Services		A/R - Students
77269		IRS Austin Service Center		A/P - IRS Levy
77270		ind Additional vice center		A/R - Students
		Aircraft Spruce & Specialty Co		Instructional Supplies
		Bauer Sport Floors, Inc		Contractors
		Ben E Keith Company	•	Instructional Supplies
	4/11/2023		1,625.00	
		Dealers Electrical Supply		Instructional Supplies
		Facility Solutions Group		Electrical
	4/11/2023		· · · · · · · · · · · · · · · · · · ·	Instructional Supplies
		Omar A. Gonzalez		Supplies - Other
		Gulf Coast Mailing Services LL		Postage
		HEB Grocery Company		_
				Instructional Supplies < 5,000 Equip Not Cap INVT
	4/11/2023	Marketlab Inc		Supplies - Other
			· ·	• •
		ProQuest LLC		Library - Elec Resource Disposal Trash
		Republic Services Inc	·	•
		Rittenhouse Book		Library Books
		Sames Crow Ford		Supplies - Diesel
		South Texas Music Mart		Instructional Supplies
		Sutherlands Inc		Instructional Supplies
		Time Warner Cable		Telephone
		Time Warner Cable		Telephone
		Time Warner Cable		Telephone
77292		United Parcel Service Inc US Foods Inc		Instructional Supplies Instructional Supplies
_				

## **Financial Record System**

## Bank 41 Colleague

Check	Date	Payee	Amount	Description
77295	4/11/2023	VWR International LLC	2,838.48	Instructional Supplies
77296	4/11/2023	Weaver	13,626.25	Audit Fees
77297	4/11/2023	Woody's Truck Center	938.96	Repairs & Maintenance
77298	4/13/2023	Aircraft Spruce & Specialty Co	1,041.41	Instructional Supplies
77299	4/13/2023	AT & T	7,571.37	Telephone
77300	4/13/2023	B&E Medical Supply and Equipme	9,576.83	Supplies - Other
77301	4/13/2023	Beacon Technologies	80.00	Maint Agree-Software
77302	4/13/2023		404.00	A/R - Students
77303	4/13/2023		150.00	Funds Held for Others
77304	4/13/2023	Binswanger Glass	3,271.81	Contractors
		BMI Imaging Systems Inc	6,937.52	Contract Labor
77306	4/13/2023		150.00	Funds Held for Others
77307	4/13/2023		150.00	Funds Held for Others
		Columbia Advisory Group LLC	2,250.00	Consultants
77309	4/13/2023	Computer Solutions	11,331.40	Maint Agree-Software
77310	4/13/2023	Corpus Christi Electric Co Inc	329.18	Supplies - Other
77311	4/13/2023	Corpus Christi Gasket &	27.03	Supplies - Other
		DEX Imaging LLC	619.44	Copier Rental
77313	4/13/2023	Ecolab Inc	86.28	Repairs & Maintenance
		Facility Solutions Group	658.20	Electrical
	4/13/2023		250.00	Funds Held for Others
77316	4/13/2023	Gobi Library Solutions from EB	376.32	Library Books
		Hose of South Texas	300.68	Supplies - Diesel
77318	4/13/2023	Lawrence Greenwood	183.00	Instructional Supplies
77319	4/13/2023	Little Roos Preschool Academy	360.00	Childcare
77320	4/13/2023	McKesson Medical-Surgical Gove	14.95	Instructional Supplies
	4/13/2023		100.00	Funds Held for Others
	4/13/2023		150.00	Funds Held for Others
	4/13/2023		100.00	Funds Held for Others
	4/13/2023			Funds Held for Others
		RDA Promart	107.39	Instructional Supplies
	4/13/2023		150.00	Funds Held for Others
	4/13/2023			Funds Held for Others
		Sames Crow Ford	57.48	Supplies - Diesel
	4/13/2023	Carol Scott	548.32	
	4/13/2023			Funds Held for Others
	4/13/2023			Funds Held for Others
		Stridde Callins & Associates		Consultants
		TASB Risk Management Fund	·	Workman's Comp
	4/13/2023			Uniforms
		US Foods Inc		Instructional Supplies
	4/13/2023			Funds Held for Others
		VWR International LLC		Instructional Supplies
	4/13/2023			A/R - Students
		Woody's Truck Center		Repairs & Maintenance
		Aircraft Spruce & Specialty Co		Instructional Supplies
	4/18/2023			Telephone
/7342	4/18/2023	Autonation Chevrolet Corpus Ch	1,599.54	Supplies - Diesel

#### **Financial Record System**

## Bank 41 Colleague

Check	Date	Payee	Amount	Description
77343	4/18/2023	Dr. Anantha S. Babbili	356.24	Travel
77344	4/18/2023	Ben E Keith Company	922.79	Instructional Supplies
77345	4/18/2023	CC Battery Co Inc	395.00	Supplies - Diesel
77346	4/18/2023	Carl E. Crull	308.20	Travel
77347	4/18/2023	DEX Imaging LLC	538.72	Copier Rental
77348	4/18/2023	Flowers Baking Company	221.64	Food Supplies
77349	4/18/2023	Healthstream, Inc	731.00	Testing Supplies
77350	4/18/2023	HEB Grocery Company	430.36	Instructional Supplies
77351	4/18/2023	Holt Company of Texas	1,408.35	Supplies - Diesel
77352	4/18/2023	Home Depot	3,366.69	Instructional Supplies
77353	4/18/2023	Hose of South Texas	384.01	Supplies - Other
77354	4/18/2023	JL Squared Construction	8,545.00	Contractors
77355	4/18/2023	Lawrence Greenwood	142.00	Instructional Supplies
77356	4/18/2023	McKesson Medical-Surgical Gove	112.44	Instructional Supplies
77357	4/18/2023	Northern Safety Company Inc	209.80	Supplies - Other
77358	4/18/2023	Odyssey Early Learning At Lipe	720.00	Childcare
77359	4/18/2023	Patterson Dental Company	75.96	Instructional Supplies
77360	4/18/2023	Pocket Nurse	132.20	Instructional Supplies
77361	4/18/2023	RNDI Companies, Inc.	4,996.00	Contract Labor
77362	4/18/2023	Robstown Hardware Company Inc	1,211.01	Site Supplies
77363	4/18/2023	Screening One Inc	617.10	Online Services
77364	4/18/2023	Stewart Dean Bearing Inc	126.00	HVAC
77365	4/18/2023	Stridde Callins & Associates		Consultants
77366	4/18/2023	Sutherlands Inc	226.91	Instructional Supplies
77367	4/18/2023	T-Mobile USA Inc	3,599.73	Telephone
77368	4/18/2023	UniFirst	195.34	Instructional Supplies
77369	4/18/2023	VWR International LLC	369.41	Instructional Supplies
		Nicholas L. Adame	365.59	
		Aircraft Spruce & Specialty Co	820.78	Instructional Supplies
		Alamo Iron Works	6,408.82	Instructional Supplies
		Alliance Health Resources Mobi	•	Online Services
	4/20/2023			Telephone
		Big M Pest Control		Repairs & Maintenance
		Bio-Rad Laboratories		Instructional Supplies
		CC Battery Co Inc		Repairs & Maintenance
		Community College Criminal	150.00	Travel
	4/20/2023			Funds Held for Others
	4/20/2023			A/R - Students
		Corpus Christi Gun Club		Instructional Supplies
		Facility Solutions Group	·	Contract Labor
		Gobi Library Solutions from EB		Library Books
		HEB Grocery Company		Instructional Supplies
		Hub City Overhead Door		SC NC Building Structure
		JL Squared Construction		Contractors
		Laguna Clay Co		Instructional Supplies
		Liquid Networx		Contract Labor
		Ludeca, Inc.		> 5,000 Equipment Capitalized
77390	4/20/2023	McKesson Medical-Surgical Gove	36.25	Instructional Supplies

## **Financial Record System**

#### Bank 41 Colleague

Check	Date	Payee Payee	Amount	Description
77391	4/20/2023	Mary Catherine E. Moore	27.93	Funds Held for Others
		Nueces County	5,022.88	Tax Assessing & Collecting
77393	4/20/2023	Nueces County Comm Action Agen		A/R - 3rd Party
77394	4/20/2023	Outreach Systems	3,000.00	Software Desk Lic Fees
		Patterson Dental Company	1,733.32	Instructional Supplies
	4/20/2023		25.00	A/R - Students
77397	4/20/2023	Pocket Nurse	160.19	Instructional Supplies
77398	4/20/2023	RNDI Companies, Inc.	71,735.65	Const Cost - Contractors
77399	4/20/2023	Scantron Corporation	761.00	Maint Agree-Software
77400	4/20/2023	Stridde Callins & Associates	10,489.50	Consultants
77401	4/20/2023		5.00	A/R - Students
77402	4/20/2023		419.00	A/R - Students
77403	4/20/2023	UniFirst	9.01	Uniforms
77405	4/21/2023	Annuity Investment	50.00	A/P - TSA
77406	4/21/2023	Fiduciary Trust Company of New	20.00	A/P - TSA
77407	4/21/2023	Financial Management Services	100.51	A/P - IRS Levy
77408	4/21/2023	IRS Austin Service Center	25.00	A/P - IRS Levy
77409	4/21/2023		486.00	A/R - Students
77410	4/25/2023	Allied Universal Security Serv	133,091.60	Security Services
77411	4/25/2023	Big M Pest Control	95.00	Repairs & Maintenance
77412	4/25/2023	C D Electric	1,775.00	Repairs & Maintenance
77413	4/25/2023	Charles L. Campbell, Jr.	131.94	Instructional Supplies
77414	4/25/2023	E B Creager Tire & Battery	271.90	Supplies - Diesel
77415	4/25/2023	HEB Grocery Company	10.96	Instructional Supplies
77416	4/25/2023	Hose of South Texas	276.11	Supplies - Other
77417	4/25/2023	Lawrence Greenwood	318.00	Instructional Supplies
77418	4/25/2023	Liquid Environmental Solutions	753.68	Contractors
77419	4/25/2023	David C. Loeb	366.24	Travel
77420	4/25/2023	McKesson Medical-Surgical Gove	44.88	Instructional Supplies
77421	4/25/2023	Netsync Network Solutions	134.57	< 5,000 Computer Not Cap INVT
77422	4/25/2023	PASCO Scientific		Instructional Supplies
77423	4/25/2023	Southwest Binding & Laminating	120.79	Supplies - Other
		Sutherlands Inc		Instructional Supplies
		Time Warner Cable	1,948.00	Telephone
77426	4/25/2023	Time Warner Cable	1,948.00	Telephone
77427	4/25/2023	Time Warner Cable		Telephone
		Time Warner Cable		Telephone
	4/25/2023			Uniforms
		United Rentals North America I		Instructional Supplies
		US Foods Inc		Supplies - Other
		US Omni & TSACG Compliance Ser		Consultants
		World Trade Press LLC		Library - Elec Resource
		Ben E Keith Company		Instructional Supplies
		Big M Pest Control		Repairs & Maintenance
	4/27/2023			Funds Held for Others
		C D Electric	425.00	
		Command Commissioning Llc		Consultants
77439	4/27/2023	Flowers Baking Company	91.00	Food Supplies

## Del Mar College Financial Record System

## Bank 41 Colleague

Check	Date	Payee	Amount	Description
		Gobi Library Solutions from EB		Library Books
		HEB Grocery Company		Food Supplies
		International Association of H		Consultants
	4/27/2023			A/R - Students
		Lincoln Electric Company		Instructional Supplies
		Liquid Environmental Solutions		Contractors
		Lone Star Piano Tuning		Contract Labor
		McKesson Medical-Surgical Gove		< 5,000 Equip Not Cap INVT
		NurseTim Inc		Software Desk Lic Fees
		Robstown Hardware Company Inc		Site Supplies
	4/27/2023			Food Supplies
		Sightlines, LLC		Consultants
		Sigma Phi Alpha	135.40	Funds Held for Other Additions
		Sigma Phi Alpha	100.00	Funds Held for Other Additions
	4/27/2023		120.00	Funds Held for Others
		Southern Association of	1,527.72	Memberships & Dues
		Texas Scenic Company		Instructional Supplies
		TXU Energy	173,413.28	
	4/27/2023			Uniforms
		US Foods Inc	694.57	Instructional Supplies
77460	4/27/2023	Workforce Solutions of the	12,000.00	Contract Labor
77461	4/27/2023	Xerox Financial Services	4,705.28	AP Copier Leasing
77462	4/27/2023	Young Innovation	942.69	Instructional Supplies
77463	4/28/2023	Annuity Investment	1,409.38	A/P - ORP
77464	4/28/2023	Annuity Investment	150.00	A/P - TSA
77465	4/28/2023	Fiduciary Trust Company of New	4,393.84	A/P - ORP
77466	4/28/2023	Galic	300.00	A/P - TSA
77467	4/28/2023	Higginbotham Insurance Agency	3,872,432.11	Insurance - Property
77469	4/28/2023	National Life Insurance Compan	328.13	A/P - ORP
77471	4/28/2023	National Life Insurance Compan	8,636.27	A/P - TSA
77472	4/28/2023	Newport Trust Company	2,932.85	A/P - ORP
77473	4/28/2023	Newport Trust Company	1,700.00	A/P - TSA
77474	4/28/2023	Putnam Investments (TSA)	750.00	A/P - TSA
77475	4/28/2023	Yvonne V. Valdez Trustee	350.00	A/P - Bankruptcy
77477	4/28/2023	National Life Insurance Compan	2,288.22	A/P - ORP
E0032614	4/4/2023	Rebecca M. Alvarado	422.65	Professional Development
E0032615	4/4/2023	Sarah L. Contreras	2,138.00	Funds Held for Others
E0032616	4/4/2023	Maria F. Guerra	79.91	Travel
E0032617	4/4/2023	Eugenia J. Haas	581.66	Travel
E0032618	4/4/2023	Brennen G. Horton	231.96	Travel
E0032619		Leonard Rivera	173.00	
E0032620		Catherine Rodriguez	1,106.76	
E0032621		Cheryl G. Sanders		Funds Held for Others
E0032622		A-Auto Tech		Repairs & Maintenance
E0032623		Amazon.Com LLC		Library Books
E0032624		CC Lawn Pros, LLC	3,600.00	Contractors
E0032625		Cintas Corporation		Contractors
E0032626	4/4/2023	City of Corpus Christi	96.56	Gas

## **Financial Record System**

## Bank 41 Colleague

Check	Date	Payee	Amount	Description
E0032627	4/4/2023	Clampitt Paper Co of San Anton	169.60	Supplies - Other
E0032628	4/4/2023	Columbia Electric Supply		Electrical
E0032629		Concentra Medical Center	261.00	Employee Med Exam
E0032630		Cornell Smith Mierl Brutocao B		Legal Fees
E0032631		Corpus Christi Produce		Food Supplies
E0032632		Dearborn Real Estate		Online Services
E0032633		EAN Services LLC	858.44	
E0032634		Felix Diesel Service Inc	3,197.82	Repairs & Maintenance
E0032635	4/4/2023	Ferguson Enterprises Inc		Plumbing
E0032636	4/4/2023	Franklin Covey Client Sales In	4,882.71	Instructional Supplies
E0032637	4/4/2023	Grainger Inc	409.44	
E0032638	4/4/2023	Henry Schein Inc	3,283.16	Repairs & Maintenance
E0032639		Koetter Fire Protection of Cor	1,941.00	Contract Labor
E0032640	4/4/2023	Labatt Food Service LLC	2,210.28	Food Supplies
E0032641	4/4/2023	LK Jordan & Associates	7,324.78	Contractors
E0032642	4/4/2023	Made in Corpus Christi LLC		Consultants
E0032643	4/4/2023	Nalco Company LLC	500.00	Chemical-Water Treatment
E0032644	4/4/2023	National Loss Control Safety &	2,600.00	Contract Labor
E0032645	4/4/2023	O'Reilly Auto Parts	434.51	Supplies - Automotive
E0032646	4/4/2023	Schneider Electric	4,980.00	SC NC HVAC
E0032647	4/4/2023	South Texas Restaurant	765.54	Repairs & Maintenance
E0032648	4/4/2023	Southern Tire Mart		Repairs & Maintenance
E0032649	4/4/2023	Tronair Inc	18,195.50	> 5,000 Equipment Capitalized
E0032650	4/4/2023	Turner Ramirez Associates Inc	3,266.74	Architect Fees
E0032651	4/4/2023	Victory Building Team	850,987.61	Contractors
E0032652	4/4/2023	You Name It Specialties Inc	3,111.25	Production, Publications & Prom
E0032653	4/6/2023	Chanel C. Chapa	736.80	Travel
E0032654	4/6/2023	Emily M. Gonzalez	541.10	Travel
E0032655	4/6/2023	Jason B. Houlihan	95.00	Travel
E0032656	4/6/2023	Sean M. Hurt	30.98	Instructional Supplies
E0032657	4/6/2023	Ms. Maria B. Lopez	288.22	Travel
E0032658	4/6/2023	Robert V. Marraro, Jr.	28.17	Travel
E0032659	4/6/2023	Christine K. Muller	108.00	Travel
E0032660	4/6/2023	Jennifer L. Sramek	375.59	Travel
E0032661	4/6/2023	Laura N. Wright	445.20	Travel
E0032662	4/6/2023	Airgas USA	1,353.73	Instructional Supplies
E0032663	4/6/2023	Altex Electronics	1,034.72	PC Maintenance Supplies
E0032664	4/6/2023	Amazon.Com LLC	3,924.53	Office Supplies
E0032665	4/6/2023	Americo Fin & Annuity Ins Co	25.00	A/P - TSA
E0032666		B & H Photo Video Pro Audio	882.51	Supplies - Other
E0032667	4/6/2023	Carolina Biological Supply	615.70	Instructional Supplies
E0032668	4/6/2023	Colonial Security Life Ins	47.01	A/P - Optional Life
E0032669		Corpus Christi Athletic Club	110.97	Corpus Christi Athletic Club
E0032670		Corpus Christi Produce	304.43	Food Supplies
E0032671		Del Mar College Foundation	114.50	Foundation Contributions
E0032672		EAN Services LLC	521.39	Travel
E0032673	4/6/2023	Ferguson Enterprises Inc	706.58	Plumbing
E0032674	4/6/2023	Gateway Printing & Office Supp	4,978.22	Office Supply Payable

## Financial Record System

## Bank 41 Colleague

Check	Date	Payee	Amount	Description
E0032675	4/6/2023	Johnstone Supply	258.45	HVAC
E0032676	4/6/2023	Metlife	137.50	A/P - TSA
E0032677	4/6/2023	Mira's Sports & More	79.00	Production, Publications & Prom
E0032678	4/6/2023	Pepsi Cola Corpus Christi	425.92	Food Supplies
E0032679	4/6/2023	Reliastar Life Insurance Co	75.00	A/P - TSA
E0032680	4/6/2023	Safeguard System Inc	487.41	Repairs & Maintenance
E0032681	4/6/2023	SAS Institute Inc	987.00	Software Desk Lic Fees
E0032682	4/6/2023	Wilson Consulting for Higher E	1,852.46	< 5,000 Software Not Cap INVT
E0032683	4/11/2023	Teresa R. Alaniz	42.58	Travel
E0032684	4/11/2023	Louie Asuncion	1,035.07	Travel
E0032685	4/11/2023	Rachel M. Benavides	95.00	Travel
E0032686	4/11/2023	Beverly A. Cage	284.00	Funds Held for Others
E0032687	4/11/2023	Amanda M. Cisneros	309.17	Travel
E0032688	4/11/2023	Michael K. Frederick	260.65	Travel
E0032689	4/11/2023	Cynthia Garcia	2,160.00	Contract Labor
E0032690	4/11/2023	Omar Gonzalez	30.79	Travel
E0032691	4/11/2023	Philip H. Hii	54.00	Travel
E0032692	4/11/2023	Larry D. Lee	575.00	Contract Labor
E0032693	4/11/2023	Cynthia A. Longoria	308.20	Travel
		Mary C. McQueen	342.86	Travel
E0032695	4/11/2023	Celeste A. Morales	72.00	Travel
E0032696	4/11/2023	Lucia G. Perez	247.60	Travel
E0032697	4/11/2023	Sydney L. Saumby	687.50	Travel
E0032698	4/11/2023	Daiyuan Zhang	716.31	Travel
E0032699	4/11/2023	ABM Industry Groups LLC	120,007.36	Contractors
E0032700	4/11/2023	AE Tools & Computers	3,099.34	Software Desk Lic Fees
E0032701	4/11/2023	Airgas USA	444.69	Instructional Supplies
E0032702	4/11/2023	Amazon.Com LLC	1,903.00	Grant Admin Exp
E0032703	4/11/2023	Bird's Rubber Stamps	216.35	Office Supplies
E0032704	4/11/2023	Bugpro Inc	1,084.00	Repairs & Maintenance
E0032705	4/11/2023	Cintas Corporation	455.87	Contractors
		Columbia Electric Supply	86.69	Electrical
E0032707	4/11/2023	Concentra Medical Center	130.50	Employee Med Exam
E0032708	4/11/2023	Deaf and Hard of Hearing Cente	540.00	Special POP Interpretor
		Gateway Printing & Office Supp	6,752.37	Office Supply Payable
E0032710	4/11/2023	Landauer Inc	812.30	Supplies - Other
E0032711	4/11/2023	LK Jordan & Associates	1,472.26	Contract Labor
E0032712	4/11/2023	Nalco Company LLC	•	Chemical-Water Treatment
		National Loss Control Safety &	2,600.00	Contract Labor
E0032714	4/11/2023	O'Reilly Auto Parts	3,526.82	Software Desk Lic Fees
E0032715	4/11/2023	SecureTech	130.65	Consultants
		Tyler A. Brownlee	412.74	Travel
		Gerardo J. Cobarruvias	184.48	Funds Held for Others
E0032718	4/13/2023	Mark S. Escamilla	286.08	Travel
		Rita R. Hernandez	189.52	Travel
		Willie A. Herrera	398.24	Travel
	4/13/2023	•	264.48	
E0032722	4/13/2023	George P. Lister	495.18	Travel

## **Financial Record System**

## Bank 41 Colleague

E0032723	
E0032724         4/13/2023 Gary G. McKinny         56.36 Travel           E0032725         4/13/2023 Alissa M. Ramirez         196.53 Travel           E0032726         4/13/2023 Cheryl G. Sanders         222.92 Travel           E0032727         4/13/2023 Angela N. Soto         115.28 Travel           E0032728         4/13/2023 Jannifer L. Sramek         1,840.91 Travel           E0032730         4/13/2023 Jalyn G. Stineman         359.23 Travel           E0032731         4/13/2023 Thomas A. Villanueva         392.39 Travel           E0032732         4/13/2023 ACI Payments Inc         1,206.27 Professional Development           E0032733         4/13/2023 Alpha Building Corporation         22,280.66 Contractors           E0032734         4/13/2023 Almazon.Com LLC         1,225.15 Office Supplies           E0032735         4/13/2023 Amazon.Com LLC         1,932.35 Online Services           E0032737         4/13/2023 Cintas Corporation         22,820.66 Contractors           E0032738         4/13/2023 Cintas Corporation         22,280.60 Contractors           E0032739         4/13/2023 Citas Corporation         22,825.00 Contractors           E0032739         4/13/2023 Citas Corporation         22,827.00 Contractors           E0032739         4/13/2023 Columbia Electric Supply         2,821.47 Electrical	
E0032725         4/13/2023 Alissa M. Ramirez         196.53 Travel           E0032726         4/13/2023 Stefanie A. Salazar         222.92 Travel           E0032727         4/13/2023 Cheryl G. Sanders         94.69 Funds Held for Others           E0032728         4/13/2023 Angela N. Soto         115.28 Travel           E0032729         4/13/2023 Jalyn G. Stineman         359.23 Travel           E0032730         4/13/2023 Thomas A. Villanueva         392.39 Travel           E0032731         4/13/2023 Misty E. Wharton         1,206.27 Professional Development           E0032733         4/13/2023 ACI Payments Inc         127.64 Bank Expenses           E0032734         4/13/2023 Alpha Building Corporation         22,280.66 Contractors           E0032735         4/13/2023 Amazon.Com LLC         1,225.15 Office Supplies           E0032736         4/13/2023 Bumper to Bumper Easy CDL         1,932.35 Online Services           E0032737         4/13/2023 Citas Corporation         208.32 Contractors           E0032738         4/13/2023 City of Corpus Christi         28,071.44 Gas           E0032739         4/13/2023 Costal Diesel         1,110.97 Supplies - Diesel           E0032740         4/13/2023 Corpus Christi Freightliner         369.96 Supplies - Diesel           E0032741         4/13/2023 Fisher Scientific Company LLC	
E0032726         4/13/2023 Stefanie A. Salazar         222.92 Travel           E0032727         4/13/2023 Cheryl G. Sanders         94.69 Funds Held for Others           E0032728         4/13/2023 Angela N. Soto         115.28 Travel           E0032729         4/13/2023 Jennifer L. Sramek         1,840.91 Travel           E0032730         4/13/2023 Jalyn G. Stineman         359.23 Travel           E0032731         4/13/2023 Thomas A. Villanueva         392.39 Travel           E0032732         4/13/2023 Misty E. Wharton         1,206.27 Professional Development           E0032733         4/13/2023 ACI Payments Inc         127.64 Bank Expenses           E0032734         4/13/2023 Alpha Building Corporation         22,280.66 Contractors           E0032735         4/13/2023 Amazon.Com LLC         1,225.15 Office Supplies           E0032736         4/13/2023 Bumper to Bumper Easy CDL         1,932.35 Online Services           E0032737         4/13/2023 Cittas Corporation         208.32 Contractors           E0032738         4/13/2023 City of Corpus Christi         28,071.44 Gas           E0032739         4/13/2023 Columbia Electric Supply         2,281.47 Electrical           E0032740         4/13/2023 Columbia Electric Supply         2,281.47 Electrical           E0032743         4/13/2023 Fisher Scientific Company LLC	
E0032727         4/13/2023 Cheryl G. Sanders         94.69 Funds Held for Others           E0032728         4/13/2023 Angela N. Soto         115.28 Travel           E0032739         4/13/2023 Jalyn G. Stineman         359.23 Travel           E0032731         4/13/2023 Thomas A. Villanueva         392.39 Travel           E0032732         4/13/2023 Misty E. Wharton         1,206.27 Professional Development           E0032733         4/13/2023 ACI Payments Inc         127.64 Bank Expenses           E0032734         4/13/2023 Alpha Building Corporation         22,280.66 Contractors           E0032735         4/13/2023 Amazon.Com LLC         1,225.15 Office Supplies           E0032736         4/13/2023 Bumper to Bumper Easy CDL         1,932.35 Online Services           E0032737         4/13/2023 CC Lawn Pros, LLC         2,925.00 Contractors           E0032738         4/13/2023 City of Corpus Christi         28,071.44 Gas           E0032739         4/13/2023 Costal Diesel         1,110.97 Supplies - Diesel           E0032740         4/13/2023 Costal Diesel         1,110.97 Supplies - Diesel           E0032741         4/13/2023 Corpus Christi Freightliner         369.96 Supplies - Diesel           E0032744         4/13/2023 Ellucian Company Lp         21,090.00 Maint Agree-Software           E0032744         4/13/2023 Grateway Printing &	
E0032728         4/13/2023 Angela N. Soto         115.28 Travel           E0032729         4/13/2023 Jennifer L. Sramek         1,840.91 Travel           E0032730         4/13/2023 Jalyn G. Stineman         359.23 Travel           E0032731         4/13/2023 Misty E. Wharton         392.39 Travel           E0032732         4/13/2023 ACI Payments Inc         1,206.27 Professional Development           E0032733         4/13/2023 Alpha Building Corporation         22,280.66 Contractors           E0032734         4/13/2023 Amazon.Com LLC         1,225.15 Office Supplies           E0032735         4/13/2023 Bumper to Bumper Easy CDL         1,932.35 Online Services           E0032737         4/13/2023 CC Lawn Pros, LLC         2,925.00 Contractors           E0032738         4/13/2023 City of Corpus Christi         28,071.44 Gas           E0032739         4/13/2023 Coty of Corpus Christi         28,071.44 Gas           E0032740         4/13/2023 Columbia Electric Supply         2,281.47 Electrical           E0032741         4/13/2023 Corpus Christi Freightliner         369.96 Supplies - Diesel           E0032742         4/13/2023 Ellucian Company Lp         21,090.00 Maint Agree-Software           E0032744         4/13/2023 Gateway Printing & Office Supp         32.97 Office Supplies           E0032745         4/13/2023 Garinger Inc	
E0032729       4/13/2023 Jennifer L. Sramek       1,840.91 Travel         E0032730       4/13/2023 Jalyn G. Stineman       359.23 Travel         E0032731       4/13/2023 Thomas A. Villanueva       392.39 Travel         E0032732       4/13/2023 Misty E. Wharton       1,206.27 Professional Development         E0032733       4/13/2023 ACI Payments Inc       127.64 Bank Expenses         E0032734       4/13/2023 Alpha Building Corporation       22,280.66 Contractors         E0032735       4/13/2023 Amazon.Com LLC       1,225.15 Office Supplies         E0032736       4/13/2023 Bumper to Bumper Easy CDL       1,932.35 Online Services         E0032737       4/13/2023 CL Lawn Pros, LLC       2,925.00 Contractors         E0032738       4/13/2023 Cirtas Corporation       208.32 Contractors         E0032739       4/13/2023 City of Corpus Christi       28,071.44 Gas         E0032740       4/13/2023 Costal Diesel       1,110.97 Supplies - Diesel         E0032741       4/13/2023 Corpus Christi Freightliner       369.96 Supplies - Diesel         E0032742       4/13/2023 Ellucian Company Lp       21,090.00 Maint Agree-Software         E0032744       4/13/2023 Gateway Printing & Office Supp       3.297 Office Supplies         E0032745       4/13/2023 Gateway Printing & Office Sup       2,592.68 HVAC	
E0032730       4/13/2023 Jalyn G. Stineman       359.23 Travel         E0032731       4/13/2023 Thomas A. Villanueva       392.39 Travel         E0032732       4/13/2023 Misty E. Wharton       1,206.27 Professional Development         E0032733       4/13/2023 ACI Payments Inc       127.64 Bank Expenses         E0032734       4/13/2023 Alpha Building Corporation       22,280.66 Contractors         E0032735       4/13/2023 Amazon.Com LLC       1,225.15 Office Supplies         E0032736       4/13/2023 Bumper to Bumper Easy CDL       1,932.35 Online Services         E0032737       4/13/2023 CC Lawn Pros, LLC       2,925.00 Contractors         E0032738       4/13/2023 Cintas Corporation       208.32 Contractors         E0032739       4/13/2023 City of Corpus Christi       28,071.44 Gas         E0032740       4/13/2023 Columbia Electric Supply       2,281.47 Electrical         E0032741       4/13/2023 Columbia Electric Supply       2,281.47 Electrical         E0032742       4/13/2023 Corpus Christi Freightliner       369.96 Supplies - Diesel         E0032744       4/13/2023 Fisher Scientific Company LD       176.84 Instructional Supplies         E0032745       4/13/2023 Grainger Inc       2,592.68 HVAC         E0032747       4/13/2023 LX Jordan & Associates       823.20 Contractors         E00327	
E0032731       4/13/2023 Thomas A. Villanueva       392.39 Travel         E0032732       4/13/2023 Misty E. Wharton       1,206.27 Professional Development         E0032733       4/13/2023 ACI Payments Inc       127.64 Bank Expenses         E0032734       4/13/2023 Alpha Building Corporation       22,280.66 Contractors         E0032735       4/13/2023 Amazon.Com LLC       1,225.15 Office Supplies         E0032736       4/13/2023 Bumper to Bumper Easy CDL       1,932.35 Online Services         E0032737       4/13/2023 CC Lawn Pros, LLC       2,925.00 Contractors         E0032738       4/13/2023 Cintas Corporation       208.32 Contractors         E0032739       4/13/2023 City of Corpus Christi       28,071.44 Gas         E0032740       4/13/2023 Coastal Diesel       1,110.97 Supplies - Diesel         E0032741       4/13/2023 Columbia Electric Supply       2,281.47 Electrical         E0032742       4/13/2023 Cripus Christi Freightliner       369.96 Supplies - Diesel         E0032743       4/13/2023 Ellucian Company Lp       21,090.00 Maint Agree-Software         E0032744       4/13/2023 Grainger Inc       2,592.68 HVAC         E0032745       4/13/2023 Grainger Inc       2,592.68 HVAC         E0032747       4/13/2023 Lk Jordan & Associates       823.20 Contractors         E0032749 <t< td=""><td></td></t<>	
E0032732       4/13/2023 Misty E. Wharton       1,206.27 Professional Development         E0032733       4/13/2023 ACI Payments Inc       127.64 Bank Expenses         E0032734       4/13/2023 Alpha Building Corporation       22,280.66 Contractors         E0032735       4/13/2023 Amazon.Com LLC       1,225.15 Office Supplies         E0032736       4/13/2023 Bumper to Bumper Easy CDL       1,932.35 Online Services         E0032737       4/13/2023 CC Lawn Pros, LLC       2,925.00 Contractors         E0032738       4/13/2023 Cintas Corporation       208.32 Contractors         E0032739       4/13/2023 City of Corpus Christi       28,071.44 Gas         E0032740       4/13/2023 Coastal Diesel       1,110.97 Supplies - Diesel         E0032741       4/13/2023 Columbia Electric Supply       2,281.47 Electrical         E0032742       4/13/2023 Corpus Christi Freightliner       369.96 Supplies - Diesel         E0032743       4/13/2023 Ellucian Company Lp       21,090.00 Maint Agree-Software         E0032744       4/13/2023 Fisher Scientific Company LLC       176.84 Instructional Supplies         E0032745       4/13/2023 Grainger Inc       2,592.68 HVAC         E0032747       4/13/2023 Labatt Food Service LLC       6,148.49 Instructional Supplies         E0032749       4/13/2023 O'Reilly Auto Parts       198.35 Supplies - Automo	
E0032733         4/13/2023 ACI Payments Inc         127.64 Bank Expenses           E0032734         4/13/2023 Alpha Building Corporation         22,280.66 Contractors           E0032735         4/13/2023 Amazon.Com LLC         1,225.15 Office Supplies           E0032736         4/13/2023 Bumper to Bumper Easy CDL         1,932.35 Online Services           E0032737         4/13/2023 CC Lawn Pros, LLC         2,925.00 Contractors           E0032738         4/13/2023 Cintas Corporation         208.32 Contractors           E0032739         4/13/2023 City of Corpus Christi         28,071.44 Gas           E0032740         4/13/2023 Coastal Diesel         1,110.97 Supplies - Diesel           E0032741         4/13/2023 Columbia Electric Supply         2,281.47 Electrical           E0032742         4/13/2023 Corpus Christi Freightliner         369.96 Supplies - Diesel           E0032743         4/13/2023 Ellucian Company Lp         21,090.00 Maint Agree-Software           E0032744         4/13/2023 Fisher Scientific Company LLC         176.84 Instructional Supplies           E0032745         4/13/2023 Gateway Printing & Office Supp         32.97 Office Supplies           E0032747         4/13/2023 Labatt Food Service LLC         6,148.49 Instructional Supplies           E0032748         4/13/2023 LK Jordan & Associates         823.20 Contractors	
E0032734       4/13/2023 Alpha Building Corporation       22,280.66 Contractors         E0032735       4/13/2023 Amazon.Com LLC       1,225.15 Office Supplies         E0032736       4/13/2023 Bumper to Bumper Easy CDL       1,932.35 Online Services         E0032737       4/13/2023 CC Lawn Pros, LLC       2,925.00 Contractors         E0032738       4/13/2023 Cintas Corporation       208.32 Contractors         E0032739       4/13/2023 City of Corpus Christi       28,071.44 Gas         E0032740       4/13/2023 Coastal Diesel       1,110.97 Supplies - Diesel         E0032741       4/13/2023 Columbia Electric Supply       2,281.47 Electrical         E0032742       4/13/2023 Corpus Christi Freightliner       369.96 Supplies - Diesel         E0032743       4/13/2023 Ellucian Company Lp       21,090.00 Maint Agree-Software         E0032744       4/13/2023 Fisher Scientific Company LLC       176.84 Instructional Supplies         E0032745       4/13/2023 Gateway Printing & Office Supp       32.97 Office Supplies         E0032746       4/13/2023 Grainger Inc       2,592.68 HVAC         E0032747       4/13/2023 Lk Jordan & Associates       823.20 Contractors         E0032749       4/13/2023 Pepsi Cola Corpus Christi       2,000.19 Food Supplies	
E0032735       4/13/2023 Amazon.Com LLC       1,225.15 Office Supplies         E0032736       4/13/2023 Bumper to Bumper Easy CDL       1,932.35 Online Services         E0032737       4/13/2023 CC Lawn Pros, LLC       2,925.00 Contractors         E0032738       4/13/2023 City of Corpus Christi       28,071.44 Gas         E0032740       4/13/2023 Coastal Diesel       1,110.97 Supplies - Diesel         E0032741       4/13/2023 Columbia Electric Supply       2,281.47 Electrical         E0032742       4/13/2023 Corpus Christi Freightliner       369.96 Supplies - Diesel         E0032743       4/13/2023 Ellucian Company Lp       21,090.00 Maint Agree-Software         E0032744       4/13/2023 Fisher Scientific Company LLC       176.84 Instructional Supplies         E0032745       4/13/2023 Gateway Printing & Office Supp       32.97 Office Supplies         E0032746       4/13/2023 Grainger Inc       2,592.68 HVAC         E0032747       4/13/2023 Labatt Food Service LLC       6,148.49 Instructional Supplies         E0032748       4/13/2023 LK Jordan & Associates       823.20 Contractors         E0032749       4/13/2023 O'Reilly Auto Parts       198.35 Supplies - Automotive         E0032750       4/13/2023 Pepsi Cola Corpus Christi       2,000.19 Food Supplies	
E0032736       4/13/2023 Bumper to Bumper Easy CDL       1,932.35 Online Services         E0032737       4/13/2023 CC Lawn Pros, LLC       2,925.00 Contractors         E0032738       4/13/2023 Cintas Corporation       208.32 Contractors         E0032739       4/13/2023 City of Corpus Christi       28,071.44 Gas         E0032740       4/13/2023 Coastal Diesel       1,110.97 Supplies - Diesel         E0032741       4/13/2023 Columbia Electric Supply       2,281.47 Electrical         E0032742       4/13/2023 Corpus Christi Freightliner       369.96 Supplies - Diesel         E0032743       4/13/2023 Ellucian Company Lp       21,090.00 Maint Agree-Software         E0032744       4/13/2023 Fisher Scientific Company LLC       176.84 Instructional Supplies         E0032745       4/13/2023 Gateway Printing & Office Supp       32.97 Office Supplies         E0032746       4/13/2023 Grainger Inc       2,592.68 HVAC         E0032747       4/13/2023 Labatt Food Service LLC       6,148.49 Instructional Supplies         E0032748       4/13/2023 LK Jordan & Associates       823.20 Contractors         E0032749       4/13/2023 O'Reilly Auto Parts       198.35 Supplies - Automotive         E0032750       4/13/2023 Pepsi Cola Corpus Christi       2,000.19 Food Supplies	
E0032737       4/13/2023 CC Lawn Pros, LLC       2,925.00 Contractors         E0032738       4/13/2023 Cintas Corporation       208.32 Contractors         E0032739       4/13/2023 City of Corpus Christi       28,071.44 Gas         E0032740       4/13/2023 Coastal Diesel       1,110.97 Supplies - Diesel         E0032741       4/13/2023 Columbia Electric Supply       2,281.47 Electrical         E0032742       4/13/2023 Corpus Christi Freightliner       369.96 Supplies - Diesel         E0032743       4/13/2023 Ellucian Company Lp       21,090.00 Maint Agree-Software         E0032744       4/13/2023 Fisher Scientific Company LLC       176.84 Instructional Supplies         E0032745       4/13/2023 Gateway Printing & Office Supp       32.97 Office Supplies         E0032746       4/13/2023 Grainger Inc       2,592.68 HVAC         E0032747       4/13/2023 Labatt Food Service LLC       6,148.49 Instructional Supplies         E0032748       4/13/2023 LK Jordan & Associates       823.20 Contractors         E0032749       4/13/2023 O'Reilly Auto Parts       198.35 Supplies - Automotive         E0032750       4/13/2023 Pepsi Cola Corpus Christi       2,000.19 Food Supplies	
E0032738       4/13/2023 Cintas Corporation       208.32 Contractors         E0032739       4/13/2023 City of Corpus Christi       28,071.44 Gas         E0032740       4/13/2023 Coastal Diesel       1,110.97 Supplies - Diesel         E0032741       4/13/2023 Columbia Electric Supply       2,281.47 Electrical         E0032742       4/13/2023 Corpus Christi Freightliner       369.96 Supplies - Diesel         E0032743       4/13/2023 Ellucian Company Lp       21,090.00 Maint Agree-Software         E0032744       4/13/2023 Fisher Scientific Company LLC       176.84 Instructional Supplies         E0032745       4/13/2023 Gateway Printing & Office Supp       32.97 Office Supplies         E0032746       4/13/2023 Grainger Inc       2,592.68 HVAC         E0032747       4/13/2023 Labatt Food Service LLC       6,148.49 Instructional Supplies         E0032748       4/13/2023 LK Jordan & Associates       823.20 Contractors         E0032749       4/13/2023 O'Reilly Auto Parts       198.35 Supplies - Automotive         E0032750       4/13/2023 Pepsi Cola Corpus Christi       2,000.19 Food Supplies	
E0032739       4/13/2023 City of Corpus Christi       28,071.44 Gas         E0032740       4/13/2023 Coastal Diesel       1,110.97 Supplies - Diesel         E0032741       4/13/2023 Columbia Electric Supply       2,281.47 Electrical         E0032742       4/13/2023 Corpus Christi Freightliner       369.96 Supplies - Diesel         E0032743       4/13/2023 Ellucian Company Lp       21,090.00 Maint Agree-Software         E0032744       4/13/2023 Fisher Scientific Company LLC       176.84 Instructional Supplies         E0032745       4/13/2023 Gateway Printing & Office Supp       32.97 Office Supplies         E0032746       4/13/2023 Grainger Inc       2,592.68 HVAC         E0032747       4/13/2023 Labatt Food Service LLC       6,148.49 Instructional Supplies         E0032748       4/13/2023 LK Jordan & Associates       823.20 Contractors         E0032749       4/13/2023 O'Reilly Auto Parts       198.35 Supplies - Automotive         E0032750       4/13/2023 Pepsi Cola Corpus Christi       2,000.19 Food Supplies	
E0032740       4/13/2023 Coastal Diesel       1,110.97 Supplies - Diesel         E0032741       4/13/2023 Columbia Electric Supply       2,281.47 Electrical         E0032742       4/13/2023 Corpus Christi Freightliner       369.96 Supplies - Diesel         E0032743       4/13/2023 Ellucian Company Lp       21,090.00 Maint Agree-Software         E0032744       4/13/2023 Fisher Scientific Company LLC       176.84 Instructional Supplies         E0032745       4/13/2023 Gateway Printing & Office Supp       32.97 Office Supplies         E0032746       4/13/2023 Grainger Inc       2,592.68 HVAC         E0032747       4/13/2023 Labatt Food Service LLC       6,148.49 Instructional Supplies         E0032748       4/13/2023 LK Jordan & Associates       823.20 Contractors         E0032749       4/13/2023 O'Reilly Auto Parts       198.35 Supplies - Automotive         E0032750       4/13/2023 Pepsi Cola Corpus Christi       2,000.19 Food Supplies	
E0032741       4/13/2023 Columbia Electric Supply       2,281.47 Electrical         E0032742       4/13/2023 Corpus Christi Freightliner       369.96 Supplies - Diesel         E0032743       4/13/2023 Ellucian Company Lp       21,090.00 Maint Agree-Software         E0032744       4/13/2023 Fisher Scientific Company LLC       176.84 Instructional Supplies         E0032745       4/13/2023 Gateway Printing & Office Supp       32.97 Office Supplies         E0032746       4/13/2023 Grainger Inc       2,592.68 HVAC         E0032747       4/13/2023 Labatt Food Service LLC       6,148.49 Instructional Supplies         E0032748       4/13/2023 LK Jordan & Associates       823.20 Contractors         E0032749       4/13/2023 O'Reilly Auto Parts       198.35 Supplies - Automotive         E0032750       4/13/2023 Pepsi Cola Corpus Christi       2,000.19 Food Supplies	
E0032742       4/13/2023 Corpus Christi Freightliner       369.96 Supplies - Diesel         E0032743       4/13/2023 Ellucian Company Lp       21,090.00 Maint Agree-Software         E0032744       4/13/2023 Fisher Scientific Company LLC       176.84 Instructional Supplies         E0032745       4/13/2023 Gateway Printing & Office Supp       32.97 Office Supplies         E0032746       4/13/2023 Grainger Inc       2,592.68 HVAC         E0032747       4/13/2023 Labatt Food Service LLC       6,148.49 Instructional Supplies         E0032748       4/13/2023 LK Jordan & Associates       823.20 Contractors         E0032749       4/13/2023 O'Reilly Auto Parts       198.35 Supplies - Automotive         E0032750       4/13/2023 Pepsi Cola Corpus Christi       2,000.19 Food Supplies	
E0032743       4/13/2023 Ellucian Company Lp       21,090.00 Maint Agree-Software         E0032744       4/13/2023 Fisher Scientific Company LLC       176.84 Instructional Supplies         E0032745       4/13/2023 Gateway Printing & Office Supp       32.97 Office Supplies         E0032746       4/13/2023 Grainger Inc       2,592.68 HVAC         E0032747       4/13/2023 Labatt Food Service LLC       6,148.49 Instructional Supplies         E0032748       4/13/2023 LK Jordan & Associates       823.20 Contractors         E0032749       4/13/2023 O'Reilly Auto Parts       198.35 Supplies - Automotive         E0032750       4/13/2023 Pepsi Cola Corpus Christi       2,000.19 Food Supplies	
E0032744       4/13/2023 Fisher Scientific Company LLC       176.84 Instructional Supplies         E0032745       4/13/2023 Gateway Printing & Office Supp       32.97 Office Supplies         E0032746       4/13/2023 Grainger Inc       2,592.68 HVAC         E0032747       4/13/2023 Labatt Food Service LLC       6,148.49 Instructional Supplies         E0032748       4/13/2023 LK Jordan & Associates       823.20 Contractors         E0032749       4/13/2023 O'Reilly Auto Parts       198.35 Supplies - Automotive         E0032750       4/13/2023 Pepsi Cola Corpus Christi       2,000.19 Food Supplies	
E0032745       4/13/2023 Gateway Printing & Office Supp       32.97 Office Supplies         E0032746       4/13/2023 Grainger Inc       2,592.68 HVAC         E0032747       4/13/2023 Labatt Food Service LLC       6,148.49 Instructional Supplies         E0032748       4/13/2023 LK Jordan & Associates       823.20 Contractors         E0032749       4/13/2023 O'Reilly Auto Parts       198.35 Supplies - Automotive         E0032750       4/13/2023 Pepsi Cola Corpus Christi       2,000.19 Food Supplies	
E0032746       4/13/2023 Grainger Inc       2,592.68 HVAC         E0032747       4/13/2023 Labatt Food Service LLC       6,148.49 Instructional Supplies         E0032748       4/13/2023 LK Jordan & Associates       823.20 Contractors         E0032749       4/13/2023 O'Reilly Auto Parts       198.35 Supplies - Automotive         E0032750       4/13/2023 Pepsi Cola Corpus Christi       2,000.19 Food Supplies	
E0032747       4/13/2023 Labatt Food Service LLC       6,148.49 Instructional Supplies         E0032748       4/13/2023 LK Jordan & Associates       823.20 Contractors         E0032749       4/13/2023 O'Reilly Auto Parts       198.35 Supplies - Automotive         E0032750       4/13/2023 Pepsi Cola Corpus Christi       2,000.19 Food Supplies	
E0032748       4/13/2023 LK Jordan & Associates       823.20 Contractors         E0032749       4/13/2023 O'Reilly Auto Parts       198.35 Supplies - Automotive         E0032750       4/13/2023 Pepsi Cola Corpus Christi       2,000.19 Food Supplies	
E0032749 4/13/2023 O'Reilly Auto Parts 198.35 Supplies - Automotive 2,000.19 Food Supplies	
E0032750 4/13/2023 Pepsi Cola Corpus Christi 2,000.19 Food Supplies	
•	
E0032752 4/13/2023 Southern Computer Warehouse In 2,560.70 < 5,000 Computer Not Cap INVT	
E0032753 4/13/2023 Southern Tire Mart 167.00 Repairs & Maintenance	
E0032754 4/13/2023 Terracon Consultants Inc 2,125.50 Consultants	
E0032755 4/13/2023 TK Elevator Corporation 402.37 Repairs & Maintenance	
E0032756 4/18/2023 Andrea M. Elizondo 242.92 Travel	
E0032757 4/18/2023 Alicia D. Hart 1,200.00 Contract Labor	
E0032758 4/18/2023 Wesley T. Jamison 1,571.27 Professional Development	
E0032759 4/18/2023 Rachel J. Jennische 168.00 Funds Held for Other Additions	
E0032760 4/18/2023 Davis D. Merrell 374.96 Travel	
E0032761 4/18/2023 Robert T. Muilenburg 168.00 Funds Held for Other Additions	
E0032762 4/18/2023 Corlea L. Redding-Cervantes 157.00 Travel	
E0032763 4/18/2023 Alex Z. Salinas 500.00 Contract Labor	
E0032764 4/18/2023 Luz I. Valdez 70.00 Instructional Supplies	
E0032765 4/18/2023 Airgas USA 2,639.96 Instructional Supplies	
E0032766 4/18/2023 Altex Electronics 69.99 PC Maintenance Supplies	
E0032767 4/18/2023 Amazon.Com LLC 7,397.33 Office Supplies	
E0032768 4/18/2023 Baxter Healthcare Corporation 150.00 Software Desk Lic Fees	
E0032769 4/18/2023 Bugpro Inc 570.00 Repairs & Maintenance	
E0032770 4/18/2023 Carolina Biological Supply 67.92 Instructional Supplies	

## **Financial Record System**

## Bank 41 Colleague

Check	Date	Payee	Amount	Description
E0032771	4/18/2023	City of Corpus Christi	112.64	Water
E0032772	4/18/2023	Coastal Diesel	348.00	Supplies - Diesel
E0032773	4/18/2023	Corpus Christi Produce	258.26	Food Supplies
E0032774	4/18/2023	Everest Water and Coffee LLC	194.00	Food Supplies
E0032775	4/18/2023	Fisher Scientific Company LLC	340.20	Instructional Supplies
E0032776	4/18/2023	Garda CL Southwest Inc	983.13	Security Services
E0032777	4/18/2023	Grainger Inc	458.00	Instructional Supplies
E0032778	4/18/2023	Graves Dougherty Hearon	3,624.40	Legal Fees
E0032779	4/18/2023	GT Distributors	1,402.02	Instructional Supplies
E0032780	4/18/2023	Henry Schein Inc	137.24	Instructional Supplies
E0032781	4/18/2023	James L. Motley	3,000.00	Contract Labor
E0032782	4/18/2023	Johnstone Supply	225.93	HVAC
E0032783	4/18/2023	LK Jordan & Associates	2,188.03	Contract Labor
E0032784	4/18/2023	Municipal Emergency Services	1,635.00	Instructional Supplies
E0032785	4/18/2023	Nueces Electric Cooperative	802.50	Electricity
E0032786	4/18/2023	Safeguard System Inc	84.50	Repairs & Maintenance
E0032787	4/18/2023	Sally Beauty Supply	152.49	Instructional Supplies
E0032788	4/18/2023	Schneider Electric	5,175.00	Other General Expense
E0032789	4/18/2023	Texas Book Company	65.00	Instructional Supplies
E0032790	4/18/2023	Texas Gulf Coast JATC	19,430.08	Instructional Supplies
E0032791	4/18/2023	TK Elevator Corporation	30,312.42	Contractors
E0032792	4/18/2023	You Name It Specialties Inc	313.49	Production, Publications & Prom
E0032793	4/20/2023	Amanda M. Cisneros	114.00	Travel
E0032794	4/20/2023		575.00	Non Faculty Stipend
E0032795	4/20/2023	Sharon K. Dunnivan-Mitchell	286.24	Travel
E0032796	4/20/2023		575.00	Non Faculty Stipend
E0032797	4/20/2023	Thomas Goodwin	3,240.00	Contract Labor
E0032798	4/20/2023		500.00	Non Faculty Stipend
E0032799	4/20/2023		575.00	Non Faculty Stipend
E0032800	4/20/2023		575.00	Non Faculty Stipend
E0032801	4/20/2023	Victoria L. Pannone	191.95	Travel
E0032802	4/20/2023		575.00	Non Faculty Stipend
E0032803	4/20/2023	Augustin Rivera Jr.	606.72	Travel
E0032804	4/20/2023		575.00	Non Faculty Stipend
E0032805	4/20/2023		500.00	Non Faculty Stipend
E0032806	4/20/2023		575.00	Non Faculty Stipend
E0032807	4/20/2023	Israel Villanueva	414.32	Travel
E0032808	4/20/2023	Airgas USA	2,781.61	Instructional Supplies
E0032809	4/20/2023	Amazon.Com LLC	3,541.48	Library - Repl Matls
E0032810	4/20/2023	Americo Fin & Annuity Ins Co	25.00	A/P - TSA
		Apple Computer Inc		< 5,000 Computer Not Cap INVT
		Bird's Rubber Stamps		Office Supplies
		Blackbelthelp Llc		Maint Agree-Software
		Bumper to Bumper Easy CDL		Online Services
E0032815	4/20/2023	Carolina Biological Supply	589.83	Instructional Supplies
		CC Lawn Pros, LLC	12,375.00	Contractors
E0032817	4/20/2023	City of Corpus Christi	14,825.73	
E0032818	4/20/2023	Clampitt Paper Co of San Anton	971.80	Supplies - Other

# Financial Record System Bank 41 Colleague

Check	Date Payee	Amount	Description
E0032819	4/20/2023 Colonial Security Life Ins	35.22	A/P - Optional Life
	4/20/2023 Corpus Christi Athletic Club		Corpus Christi Athletic Club
	4/20/2023 Corpus Christi Produce		Food Supplies
	4/20/2023 Del Mar College Foundation		Foundation Contributions
	4/20/2023 EAN Services LLC	1,173.84	
	4/20/2023 Fisher Scientific Company LLC		Instructional Supplies
	4/20/2023 Grainger Inc	1,222.12	
	4/20/2023 Henry Schein Inc		Instructional Supplies
	4/20/2023 Johnstone Supply	549.06	
	4/20/2023 Labatt Food Service LLC	6,851,45	Instructional Supplies
	4/20/2023 Metlife		A/P - TSA
	4/20/2023 Pepsi Cola Corpus Christi		Food Supplies
	4/20/2023 Pinnacle Medical Management		Online Services
	4/20/2023 RegisterBlast		Hobet Test
	4/20/2023 Reliastar Life Insurance Co		A/P - TSA
	4/20/2023 South Texas Restaurant		Repairs & Maintenance
	4/20/2023 Southern Tire Mart		Supplies - Automotive
	4/20/2023 Texas Book Company		Participant Support Costs
	4/20/2023 Texas Gulf Coast JATC		Consultants
	4/20/2023 Touchnet Information System		Student Ref Exp
	4/20/2023 Turner Ramirez Associates Inc		Consultants
	4/20/2023 Wilson Consulting for Higher E		< 5,000 Software Not Cap INVT
	4/25/2023 Teresa R. Alaniz		Travel
	4/25/2023 Rachel M. Benavides	375.38	Travel
	4/25/2023 Angie F. Britton	674.20	
	4/25/2023 Amador R. Elizondo	342.00	
	4/25/2023 Graciela M. Martinez	256.16	
	4/25/2023 Robert J. Mirabal	268.71	
	4/25/2023 Robert T. Muilenburg	231.62	Professional Development
	4/25/2023 Gregory V. Palmer	119.46	· ·
	4/25/2023 Ms. Delia G. Perez	316.80	Travel
	4/25/2023 Nancy A. Phillips	248.85	Travel
	4/25/2023 Thomas D. Rhein	3,700.00	Funds Held for Other Additions
	4/25/2023 Gary D. Rivera	328.19	
	4/25/2023 Leonard Rivera	112.00	Travel
	4/25/2023 Rebecca Salinas		Travel
	4/25/2023 Eva V. Sepulveda		Trave!
	4/25/2023 Angela N. Soto	76.42	Travel
	4/25/2023 Liza Torres	97.60	Travel
	4/25/2023 Domingo Vela, Jr.	719.80	
	4/25/2023 ACI Payments Inc		Bank Expenses
	4/25/2023 Airgas USA		Instructional Supplies
	4/25/2023 Amazon.Com LLC		Instructional Supplies
	4/25/2023 Amigos Library Services		Library - Elec Resource
	4/25/2023 Anderson Marketing Group		Advertising
	4/25/2023 Arrow Display Signs		Advertising
E0032865	4/2J/2023 Allow Display Signs	000.00	Advertising
	4/25/2023 Arrow Display Signs 4/25/2023 Bird's Rubber Stamps		Office Supplies

## Del Mar College Financial Record System

## Bank 41 Colleague

Check	Date	Payee	Amount	Description
E0032868	4/25/2023	CC Lawn Pros, LLC	8,425.00	Contractors
E0032869	4/25/2023	Cintas Corporation	1,745.02	Contractors
E0032870	4/25/2023	City of Corpus Christi	798.42	Water
		Coastal Diesel	255.00	Supplies - Diesel
E0032872	4/25/2023	Corpus Christi Freightliner		Repairs & Maintenance
E0032873	4/25/2023	Deaf and Hard of Hearing Cente		Special POP Interpretor
		Ebsco Subscription Services	259.00	Library - Elec Resource
E0032875	4/25/2023	Gateway Printing & Office Supp		Office Supplies
		Grainger Inc	1,316.75	• •
E0032877	4/25/2023	Labatt Food Service LLC	2,904.72	Food Supplies
E0032878	4/25/2023	LK Jordan & Associates		Contract Labor
E0032879	4/25/2023	Meeder Public Funds, Inc.		Consultants
E0032880	4/25/2023	Mira's Sports & More	179.94	Production, Publications & Prom
E0032881	4/25/2023	Nalco Company LLC	1,759.50	Chemical-Water Treatment
E0032882	4/25/2023	Parchment LLC	25,265.85	Transcript Fee
E0032883	4/25/2023	Safeguard System Inc		Contract Labor
		Shi Government Solutions		Supplies - Other
E0032885	4/25/2023	Southern Computer Warehouse In		< 5,000 Computer Not Cap INVT
E0032886	4/25/2023	Southern Tire Mart		Repairs & Maintenance
E0032887	4/25/2023	Stridde Callins & Associates	292.50	Consultants
E0032888	4/25/2023	TK Elevator Corporation	396.58	Repairs & Maintenance
E0032889	4/25/2023	Wittigs Office Interiors Inc	1,046.28	< 5,000 Furn and Fix Not Cap
		You Name It Specialties Inc		Production, Publications & Prom
E0032891	4/27/2023	Teresa R. Alaniz		Travel
E0032892	4/27/2023	Matthew Busby	694.87	Travel
E0032893	4/27/2023	Darah L. Contreras	659.00	Federal
E0032894	4/27/2023	Paul T. Creacy	221.52	Travel
E0032895	4/27/2023	Leonor Crumley	408.51	Funds Held for Others
E0032896	4/27/2023	Natalie G. Garza	179.90	Funds Held for Others
E0032897	4/27/2023	Angel Godinez	659.00	Federal
E0032898	4/27/2023	Susan Gouthro	150.00	Contract Labor
E0032899	4/27/2023	Sharon K. Hughes	24.70	Office Supplies
E0032900	4/27/2023	Linda A. Ibarra	659.00	Federal
E0032901	4/27/2023	Jessica J. James	659.00	Federal
E0032902	4/27/2023	Erika L. Locke	704.00	Funds Held for Others
E0032903	4/27/2023	Cheryl G. Sanders	201.00	Travel
E0032904	4/27/2023	Ryan T. West	659.00	Federal
E0032905	4/27/2023	Chun Wai Newman Wong	1,306.56	Travel
E0032906	4/27/2023	A-Auto Tech	1,489.00	Repairs & Maintenance
E0032907	4/27/2023	Amazon.Com LLC	736.05	Library Books
E0032908	4/27/2023	Amigos Library Services	20,037.76	Library - Elec Resource
E0032909	4/27/2023	Amtech Solutions, Inc.	1,106.00	Consultants
E0032910	4/27/2023	Bird's Rubber Stamps	62.00	Instructional Supplies
E0032911	4/27/2023	Colonial Security Life Ins	246.42	A/P - Optional Life
E0032912	4/27/2023	Concentra Medical Center		Employee Med Exam
E0032913	4/27/2023	Corpus Christi Athletic Club	3,218.28	Corpus Christi Athletic Club
E0032914	4/27/2023	Corpus Christi Produce	311.05	Food Supplies
E0032915	4/27/2023	Del Mar College Foundation	3,756.67	Foundation Contributions

#### Del Mar College Financial Record System Bank 41 Colleague

## Disbursements for dates 04/01/2023 thru 04/30/2023

Check	Date	Payee	Amount	Description
E0032916	4/27/2023	Everest Water and Coffee LLC	227.50	Food Supplies
E0032917	4/27/2023	Gateway Printing & Office Supp	18,392.67	Office Supply Payable
E0032918	4/27/2023	Grainger Inc	1,237.66	Supplies - Other
E0032919	4/27/2023	Henry Schein Inc	1,460.00	Repairs & Maintenance
E0032920	4/27/2023	Jefferson National Life	2,372.03	A/P - ORP
E0032921	4/27/2023	Metlife	5,645.10	A/P - ORP
E0032922	4/27/2023	O'Reilly Auto Parts	105.51	P & S - Other
E0032923	4/27/2023	Pepsi Cola Corpus Christi	1,183.59	Food Supplies
E0032924	4/27/2023	Reliastar Life Insurance Co	1,596.25	A/P - ORP
E0032925	4/27/2023	Schneider Electric	4,980.00	SC NC HVAC
E0032926	4/27/2023	Shoreline Plumbing Co	764.89	SC NC Plumbing
E0032927	4/27/2023	TK Elevator Corporation	8,494.17	Repairs & Maintenance
E0032928	4/27/2023	USAA Annuity Life Insurance Co	1,494.75	A/P - ORP
E0032929	4/27/2023	Victory Building Team	59,386.26	Const Cost - Contractors
E0032930	4/27/2023	Victory Capital Advisers Inc	7,990.36	A/P - ORP
E0032931	4/27/2023	You Name It Specialties Inc	1,836.17	Production, Publications & Prom
			Total: \$ 7,810,313,17	

Total: \$ 7,810,313.17

## Del Mar College Financial Record System

## Checks Over 10,000

## Disbursements for dates 04/01/2023 thru 04/30/2023

Check	Date	Payee	Amount		Description
77224	4/4/2023	Scenario Learning, Llc	\$	17,540.00	Software Desk Lic Fees
77232	4/6/2023	B. E. Beecroft Company, Inc	-	1,086,245.20	Contractors
77239	4/6/2023	Fulton Coastcon a Joint Ventur		299,250.00	Contractors
77260	4/6/2023	U.S. Bank Voyager Fleet System		10,685.87	Fuel/Oil
77296	4/11/2023	Weaver		13,626.25	Audit Fees
77309	4/13/2023	Computer Solutions		11,331.40	Maint Agree-Software
77386	4/20/2023	JL Squared Construction		59,716.57	Contractors
77389	4/20/2023	Ludeca, Inc.		22,248.71	> 5,000 Equipment Capitalized
77398	4/20/2023	RNDI Companies, Inc.		71,735.65	Const Cost - Contractors
77400	4/20/2023	Stridde Callins & Associates		10,489.50	Consultants
77410	4/25/2023	Allied Universal Security Serv		133,091.60	Security Services
77438	4/27/2023	Command Commissioning Llc		40,332.05	Consultants
77457	4/27/2023	TXU Energy		173,413.28	Electricity
77460	4/27/2023	Workforce Solutions of the		12,000.00	Contract Labor
77467	4/28/2023	Higginbotham Insurance Agency	3	3,872,432.11	Insurance - Property
E0032649	4/4/2023	Tronair Inc		18,195.50	> 5,000 Equipment Capitalized
E0032651	4/4/2023	Victory Building Team		850,987.61	Contractors
E0032699	4/11/2023	ABM Industry Groups LLC		120,007.36	Contractors
E0032734	4/13/2023	Alpha Building Corporation		22,280.66	Contractors
E0032739	4/13/2023	City of Corpus Christi		28,071.44	Gas
E0032743	4/13/2023	Ellucian Company Lp		21,090.00	Maint Agree-Software
E0032790	4/18/2023	Texas Gulf Coast JATC		19,430.08	Instructional Supplies
E0032791	4/18/2023	TK Elevator Corporation		30,312.42	Contractors
E0032816	4/20/2023	CC Lawn Pros, LLC		12,375.00	Contractors
E0032817	4/20/2023	City of Corpus Christi		14,825.73	Water
E0032837	4/20/2023	Texas Gulf Coast JATC		20,982.68	Consultants
E0032840	4/20/2023	Wilson Consulting for Higher E		21,125.00	< 5,000 Software Not Cap INVT
E0032864	4/25/2023	Anderson Marketing Group		11,609.44	Advertising
E0032872	4/25/2023	Corpus Christi Freightliner		16,172.28	Repairs & Maintenance
E0032873	4/25/2023	Deaf and Hard of Hearing Cente		13,491.25	Special POP Interpretor
E0032882	4/25/2023	Parchment LLC		25,265.85	Transcript Fee
E0032908	4/27/2023	Amigos Library Services		20,037.76	Library - Elec Resource
E0032917	4/27/2023	Gateway Printing & Office Supp		18,392.67	Office Supply Payable
E0032929	4/27/2023	Victory Building Team		59,386.26	Const Cost - Contractors

Total: \$ 7,178,177.18

# Regular Agenda Item 4

DATE: June 13, 2023

TO: Del Mar College Board of Regents

Dr. Mark Escamilla President and CEO

FROM: Lenora Keas

**Executive Vice President and Chief Operating Officer** 

Dr. Leonard Rivera

Associate Vice President of Continuing Education and Off Campus Programs

REF: Discussion and possible action to approve increasing the tuition on Continuing Education

Courses

#### SUMMARY:

The Continuing Education and Workforce Development division provide a diverse course offering designed to meet the needs of adult and high school learners. Courses are offered over a variety of timeframes, locations, and levels of complexity. The College receives state reimbursement for courses except for those classified as personal enrichment.

The most recent increase in tuition was approved in 2022 with an overall increase of approximately 10.2%. Prior to that the last increase was in 2017. Tuition and fees are tied to the cost of delivery and the number of contact hours. The wide-range of tuition varies from \$5.00 to \$4,500.00 and are offered on the quarter calendaring system.

Cost of supplies, equipment and skilled instructors has increased over the past years. The Higher Education Price Index increased from fiscal year 2018 – 2021 by 10.2% and 2022-2023 by 8.3%. Significant increases in salaries to highly skilled and licensed instructors such as nurses and industrial supervisors directly impacts the cost of delivering programs.

Preparing for the impact of the new funding model from the 88<sup>th</sup> Legislature will create increased demand for Continuing Education and alignment with credentials of value. The direct costs tied to this expansion will impact tuition.

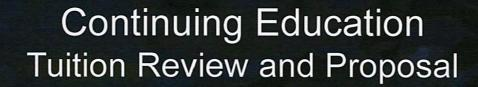
#### STAFF RECOMMENDATION:

It is recommended that tuition for Continuing Education courses be increased by approximately 10%; however, this is not to include the CDL program. An increase in fees is not requested and vary directly with the cost of supplies and services.

#### DOCUMENTATION:

**PowerPoint** 

delmar.edu



June 13, 2023

Lenora Keas
Exec. Vice President and Chief Operating Officer

Dr. Leonard Rivera

Associate Vice President, Continuing Education and Off Campus Programs



## **Planned Outcomes for CE Programs**

- Present: Explain proposed tuition increase for 2023-24 related to increased costs.
- · Maintain affordability.
- Optimize metrics for funding under the new model.
- Develop a mechanism that we optimize measurable skills gains.
- Allow all CE courses to matriculate into Level 1, Level 2, and Associate degree programs.
- Expand on-ramp opportunities for students.
- Renewed relationships with credit programs faculty which will minimize overall budget costs and overhead.
- Moving Forward: develop a modified tuition and program offering structure under the new funding model to optimize performance outcomes.



## **Continuing Education**

## **Proposed Tuition Increase**

**Proposal:** Approve a 10% Tuition Increase for Continuing Education Courses.

There will be no tuition increases for the CDL program.

#### Justification:

- Increased programmatic costs (instructional supplies, materials and equipment)
- Increased instructional costs (hourly wages/salaries and the cost to recruit/retain qualified instructors)
- 2022-2023 Higher Education Price Index Increase of 8.3%

Source: https://www.commonfund.org/hubfs/00%20Commonfund.org/04%20Institute/HEPI/Tables/2023-0425\_HEPI\_2023\_Forecast.pdf



# **Continuing Education**

Highlights: Comparison of Pricing Proposed Schedule of Revised Tuition

oposed Schedule of Revised Tultion	Tuition FY 2022/3023	Proposed Tuition FY 2023/2024
Construction Skills Training		
Carpentry – Part I and II	\$297	\$330
Trim and Stairs – Part I and II	\$198	\$220
Print Reading	\$198	\$220
Introduction to House Wiring	\$150	\$165
House Wiring – Part I and II	\$198	\$220
Plumbing Home Repairs	\$150	\$165
Plumbing – Part I and II	\$198	\$220
Cabinetry	\$132	\$145
Allied Health		
Electrocardiography (EKG)	\$248	\$275
CPR for Healthcare Providers	\$55	\$60
Medical Terminology	\$44	\$50
Coding and Insurance	\$275	\$305
Customer Service in Healthcare	\$44	\$50
Coding Certification Exam Review	\$110	\$125
Patient Care Technician	\$715	\$790
Nurse Aide – lecture and clinical	\$770	\$850
Medication Aide for Permit Renewal	\$55	\$60
Nurse Aide Skills Refresher	\$55	\$60
Phlebotomy – lecture and clinical	\$726	\$805
Basic Medical Coding	\$275	\$305
Medical Secretary	\$220	\$245
Spanish for Medical Professionals	\$110	\$125
Personal Enrichment		
Secrets of the Chefs	\$45	\$50
Signature Series	\$125	\$140



# **Continuing Education**Highlights: Tuition Comparison

<u>Programs</u>	Dallas College	Del Mar College
Certified Nurse Aide (CNA)	\$1050 (100-hour program)	\$850 (144-hour program)
Phlebotomy	\$1800 (120-hour program)	\$805 (148-hour program)
Electrocardiography (EKG)	\$600 (60-hour program)	\$275 (48-hour course)
Patient Care Technician (PCT)	\$1670 (112-hour program)	\$790 (96-hour course)

# **Continuing Education**Highlights: Tuition Comparison

<u>Programs</u>	Austin Community College	Del Mar College
Certified Nurse Aide (CNA)	\$554 (126-hour program)	\$850 (144-hour course)
Phlebotomy	\$450 (208-hour program)	\$805 (148-hour course)
Patient Care Technician (PCT)	\$1207 (228-hour program)	\$790 (96-hour course)
Plumbing	\$1400 (208-hour program)	\$220 (120-hour course)

## **Continuing Education**

**Highlights: Tuition Comparison** 

P	rc	Og	ra	ım	IS

Medical Billing & Coding
Electrocardiography (EKG)
Patient Care Technician (PCT)

#### Laredo College

\$900 (120-hour program) \$1,420 (60-hour program) \$2,300 (120-hour program)

#### **Del Mar College**

\$735 (146-hour program) \$275 (48-hour course) \$790 (96-hour course)

## **Continuing Education**

## **Proposed Tuition Increase**

**Proposal:** Approve a 10% Tuition Increase for Continuing Education Courses.

There will be no tuition increases for the CDL program

#### Justification:

- The most recent increase in tuition was in June 2022 (averaged 10.2% to most courses)
- Increased programmatic costs (instructional supplies, materials and equipment)
- Increased instructional costs (hourly wages/salaries and the cost to recruit/retain qualified instructors)
- 2022-2023 Higher Education Price Index Increase of 8.3%

Source: https://www.commonfund.org/hubfs/00%20Commonfund.org/04%20Institute/HEPI/Tables/2023-0425 HEPI 2023 Forecast.pdf

